

SCHOOL PERFORMANCE FACT SHEET CALENDAR YEARS 2017 & 2018

Magnetic Resonance Imaging - 1180 hours, 40 weeks

On-Time Completion Rates (Graduation Rates) Includes data for the two calendar years prior to reporting

Calendar Year	Number of Students Who Began the	Students Available for	Number of On-Time	On-time Completion
2018	Program *	Graduation *	Graduates *	Rate *
2017	*	*	*	*

	Student's Initials:	Date: _	
Initial only after you have had su	fficient time to read and	understand	the information.

Students Completing Within 150% of the Published Program Length

Calendar Year	Number of Students Who Began the Program	Students Available for Graduation	150% Graduates	150% Completion Rate
2018	*	*	*	*
2017	*	*	*	*
2016	*	*	*	*
2015	*	*	*	*

Student's Initials: Date:	
Initial only after you have had sufficient time to read and understand the information	

Published: December 1, 2019 www.cbd.edu Page 1 of 9



Job Placement Rates

Includes data for the two calendar years prior to reporting

Calendar Year	Number of Students Who Began Program	Number of Graduates	Graduates Available for Employment	Graduates Employed in the Field	Placement Rate % Employed in the Field
2018	*	*	*	*	*
2017	*	*	*	*	*

You may obtain from the institution a list of the employment positions determined to be in the field for which a student received education and training. You can obtain this information from Career Services Department.

Gainfully Employed Categories

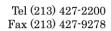
Includes data for the two calendar years prior to reporting

Part-Time vs. Full-Time Employment

Calendar Year	Graduate Employed in the Field 20-29 Hours Per Week	Graduates Employed in the Field at Least 30 Hours Per Week	Total Graduates Employed in the Field
2018	*	*	*
2017	*	*	*

Single Position vs. Concurrent Aggregated Position

Calendar Year		Graduates Employed in the Field in Concurrent Aggregated Positions	
2018	*	*	*
2017	*	*	*





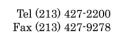
Self-Employed / Freelance Positions

Calendar Year	Graduates Employed who are Self- Employed or Working Freelance	Total Graduates Employed in the Field
2018	*	*
2017	*	*

Institutional Employment

Calendar Year	Graduates Employed in the Field who are Employed by the Institution, an Employer Owned by the Institution, or an Employer who Shares Ownership with the Institution.	Total Graduates Employed in the Field
2018	*	*
2017	*	*

	Student's Initials:	Date:	
Initial only after	you have had sufficient time to read and	d understand the information	n.





<u>License Examination Passage Rates - Not Applicable</u>

(includes data for the two calendar years prior to reporting)

It is not currently mandatory in state of California that graduates take any licensing or credentialing examination upon successful program completion.

Calendar Year	Number of Graduates in Calendar Year	Number of Graduates Taking Exam	Number Who Passed First Available Exam	Number Who Failed First Available Exam	Passage Rate
2018	*	*	*	*	*
2017	*	*	*	*	*

	Student's Initials:	Date:
Initial only after	you have had sufficient time to read and t	understand the information.

Salary and Wage Information (includes data for the two calendar years prior to reporting)

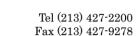
Annual salary and wages reported for graduates employed in the field.

	Year I	Graduates			\$20,001	\$25,001	\$30,001	\$35,001	No Salary
ľ		Available for	Employed	-	-	-	-	-	Information
ı		Employment	in Field	\$20,000	\$25,000	\$30,000	\$35,000	\$40,000	Reported
Ī	2018	*	*	*	*	*	*	*	*
	2017	*	*	*	*	*	*	*	*

A list of sources used to substantiate salary disclosures is available from the school. You can obtain this information from the Career Services Department.

Student's Initials: Date:	
Initial only after you have had sufficient time to read and understan	d the information.

Published: December 1, 2019 www.cbd.edu Page 4 of 9





Cost of Educational Program

Total charges for the program for students completing on-time in 2018: \$9,968.00. Total charges may be higher for students that do not completed on-time.

Total charges for the program for students completing on-time in 2017: \$9,968.00. Total charges may be higher for students that do not completed on-time

			Stude	nt's Initials	::	Date: _		
Initial only	y after yo	u have had	sufficient	time to read	d and	understand	the inform	nation.

Federal Student Loan Debt

Calendar	Most recent	The percentage	The percentage	The average
Year	three year	of enrolled	of graduates in	amount of
	cohort default	students in	2017/18 who took	federal student
	rate, as reported	2017/18	out federal	loan debt of
	by the United	receiving	student loans to	2017/18
	State	federal student	pay for this	graduates who
	Department of	loans, in the	program.	took out federal
	Education. ¹	program.		student loans at
				this institution.
2018	4.5	*	*	*
2017	4.5	*	*	*

¹The percentage of students who defaulted on their federal student loans is called the Cohort Default Rate (CDR). It shows the percentage of this school's students who were more than 270 days (9 months) behind on their federal student loans within three years of when the first payment was due. This is the most recent CDR reported by the U.S. Department of Education.

	Student's Initials:	Date: _	
Initial only after you have had suf	ficient time to read and	d understand	the information.

Published: December 1, 2019 www.cbd.edu Page 5 of 9

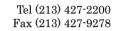


Tel (213) 427-2200 Fax (213) 427-9278

This fact sheet is filed with the Bureau for Private Postsecondary Education. Regardless of any information you may have relating to completion rates, placement rates, starting salaries, or license exam passage rates, this fact sheet contains the information as calculated pursuant to state law.

Any questions a student may have regarding this fact sheet that have not been satisfactorily answered by the institution may be directed to the Bureau for Private Postsecondary Education at 2535 Capitol Oaks Drive, Suite 400, Sacramento, CA 95833, www.bppe.ca.gov, toll-free telephone number (888) 370-7589 or by fax (916) 263-1897.

	_
Student Name - Print	
Student Signature	Date
School Official	Date





* = This program is new. Therefore, the number of students who graduate, the number of students who are placed, or the starting salary you can earn after finishing the educational program are unknown at this time. Information regarding general salary and placement statistics may be available from government sources or from the institution, but is not equivalent to actual performance data. This program was approved by the Bureau on 03/1/2018. As of 12/01/2021, two full years of data for this program will be available.

Definitions

- "Number of Students Who Began the Program" means the number of students who began a program who were scheduled to complete the program within 100% of the published program length within the reporting calendar year and excludes all students who cancelled during the cancellation period.
- "Students Available for Graduation" is the number of students who began the program minus the number of students who have died, been incarcerated, or been called to active military duty.
- "Number of On-time Graduates" is the number of students who completed the program within 100% of the published program length within the reporting calendar year.
- "On-time Completion Rate" is the number of on-time graduates divided by the number of students available for graduation.
- "150% Graduates" is the number of students who completed the program within 150% of the program length (includes on-time graduates).
- "150% Completion Rate" is the number of students who completed the program in the reported calendar year within 150% of the published program length, including on-time graduates, divided by the number of students available for graduation.
- "Graduates Available for Employment" means the number of graduates minus the number of graduates unavailable for employment.
- "Graduates Unavailable for Employment" means the graduates who, after graduation, die, become incarcerated, are called to active military duty, are international students that leave the United States or do not have a visa allowing employment in the United States, or are continuing their education in an accredited or bureau-approved postsecondary institution.
- "Graduates Employed in the Field" means graduates who beginning within six months after a student completes the applicable educational program are gainfully employed, whose employment has been reported, and for whom the institution has documented verification of employment. For occupations for which the state requires passing an examination, the six months period begins after the announcement of the examination results for the first examination available after a student completes an applicable educational program.





- "Placement Rate Employed in the Field" is calculated by dividing the number of graduates gainfully employed in the field by the number of graduates available for employment.
- "Number of Graduates Taking Exam" is the number of graduates who took the first available exam in the reported calendar year.
- "First Available Exam Date" is the date for the first available exam after a student completed a program.
- "Passage Rate" is calculated by dividing the number of graduates who passed the exam by the number of graduates who took the reported licensing exam.
- "Number Who Passed First Available Exam" is the number of graduates who took and passed the first available licensing exam after completing the program.
- "Salary" is as reported by graduate or graduate's employer.
- "No Salary Information Reported" is the number of graduates for whom, after making reasonable attempts, the school was not able to obtain salary information.



Tel (213) 427-2200 Fax (213) 427-9278

STUDENT'S RIGHT TO CANCEL

You have the right to cancel your program of instruction, without any penalty or obligations, through attendance at the first session or the seventh (7) calendar day after enrollment, whichever is later. After the end of the cancellation period, you also have the right to stop school at any time; and you have the right to receive a pro rata refund if you have completed 60 percent or less of the hours scheduled in the current payment period in your program through the last day of attendance.

Cancellation of this agreement can occur up to:	
	Date

- 1) Cancellation may occur when the student provides a written notice of cancellation at the following address: CBD College, 3699 Wilshire Blvd., Fourth Floor, Los Angeles, CA 90010. This can be done by mail or by hand delivery.
- 2) The written notice of cancellation, if sent by mail, is effective when deposited in the mail properly addressed with proper postage.
- 3) The written notice of cancellation need not take any particular form and, however expressed, it is effective if it shows that the student no longer wishes to be bound by the Enrollment Agreement.
- 4) If the Enrollment Agreement is cancelled the school will refund the student any money he/she paid, less a registration or administration fee not to exceed \$75.00, and less any deduction for equipment not returned in good condition, within 45 days after the notice of cancellation is received.
- 5) Cancellations due to denial of an applicant: If an applicant is denied enrollment by the institution, or if a prospective international student has his/her visa application denied, a full refund of all tuition and fees paid will be made to the applicant.
- 6) Cancellations due to program cancellation: If the institution cancels a program subsequent to a student's enrollment, the institution will refund all monies paid by the student.
- 7) Cancellation Prior to the Start of Class or No Show: If an applicant accepted by the institution cancels prior to the start of scheduled classes or never attends class (no-show), the institution will refund all monies paid, less a registration or administration fee not to exceed \$75.00.
- 8) Cancellation after the start of class: The policy for students who cancel after the start of the class are stated in the foregoing No. 1 of this section.