



SCHOOL PERFORMANCE FACT SHEET CALENDAR YEARS 2019 & 2020

Dental Assistant - 900 hours, 40 weeks

<u>On-Time Completion Rates (Graduation Rates)</u> <u>Includes data for the two calendar years prior to reporting</u>

Calendar Year	Number of Students Who Began the Program	Students Available for Graduation	Number of On-Time Graduates	On-time Completion Rate
2020	15	15	0	0%
2019	17	17	2	12%

Student's Initials: _____ Date: _____

Initial only after you have had sufficient time to read and understand the information.

Students Completing Within 150% of the Published Program Length

Calendar Year	Number of Students Who Began the Program	Students Available for Graduation	150% Graduates	150% Completion Rate
2020	15	15	10	67%
2019	17	17	13	77%

Student's Initials: _____ Date: _____ Initial only after you have had sufficient time to read and understand the information.

Published: December 1, 2021	www.cbd.edu	Page 1 of 9
8	Pharmacy Technician AAS in Diagnostic Medi Physical Therapist Assistant AAS in Occupation	

Dental Assistant | AAS in Magnetic Resonance Imaging | AAS in Surgical Technology BS in Health Science | AS in Health Information Technology



Job Placement Rates

Includes data for the two calendar years prior to reporting

Calendar Year	Number of Students Who Began Program	Number of Graduates	Graduates Available for Employment	Graduates Employed in the Field	Placement Rate % Employed in the Field
2020	15	10	10	8	82%
2019	17	13	13	10	77%

You may obtain from the institution a list of the employment positions determined to be in the field for which a student received education and training. You can obtain this information from Career Services Department.

Gainfully Employed Categories

Includes data for the two calendar years prior to reporting

Calendar Year	Graduate Employed in the FieldGraduates Employed in the Field at Least 3020-29 Hours Per WeekHours Per Week		Total Graduates Employed in the Field
2020	2	6	8
2019	0	10	10

Part-Time vs. Full-Time Employment

Single Position vs. Concurrent Aggregated Position

Calendar Year		Graduates Employed in the Field in Concurrent Aggregated Positions	I OFAL C-FACILATES
2020	8	0	8
2019	10	0	10

Published: December 1, 2021

www.cbd.edu



Self-Employed / Freelance Positions

Calendar Year	Graduates Employed who are Self- Employed or Working Freelance	Total Graduates Employed in the Field
2020	0	8
2019	0	10

Institutional Employment

Calendar Year	Graduates Employed in the Field who are Employed by the Institution, an Employer Owned by the Institution, or an Employer who Shares Ownership with the Institution.	Total Graduates Employed in the Field
2020	0	8
2019	0	10

Student's Initials: _____ Date: _____ Initial only after you have had sufficient time to read and understand the information.

Published: December 1, 2021

www.cbd.edu

Page 3 of 9



License Examination Passage Rates - Not Applicable (includes data for the two calendar years prior to reporting)

It is not currently mandatory in state of California that graduates take any licensing or credentialing examination upon successful program completion.

Calendar Year	Number of Graduates in Calendar Year	Number of Graduates Taking Exam	Number Who Passed First Available Exam	Number Who Failed First Available Exam	Passage Rate
2020	N/A	N/A	N/A	N/A	N/A
2019	N/A	N/A	N/A	N/A	N/A

Student's Initials: _____ Date: _____

Initial only after you have had sufficient time to read and understand the information.

Salary and Wage Information

(includes data for the two calendar years prior to reporting)

Annual salary and wages reported for graduates employed in the field.

Calendar	Graduates			\$20,001	\$25,001	\$30,001	\$35,001	No Salary
Year	Available for	Employed	-	-	-	-	-	Information
rear	Employment	in Field	\$20,000	\$25 <i>,</i> 000	\$30,000	\$35 <i>,</i> 000	\$40,000	Reported
2020	10	8	0	1	2	3	0	2
2019	13	10	0	1	5	0	2	2

A list of sources used to substantiate salary disclosures is available from the school. You can obtain this information from the Career Services Department.

> Student's Initials: _____ Date: ____ Initial only after you have had sufficient time to read and understand the information.

Published: December 1, 2021	www.cbd.edu	Page 4 of 9
8 8	Pharmacy Technician AAS in Diagnostic Medical So Physical Therapist Assistant AAS in Occupational Th	

Dental Assistant | AAS in Magnetic Resonance Imaging | AAS in Surgical Technology BS in Health Science | AS in Health Information Technology



Cost of Educational Program

Total charges for the program for students completing on-time in 2020: \$15,597.00 Total charges may be higher for students that do not complete on-time.

Total charges for the program for students completing on-time in 2019: \$15,497.00. Total charges may be higher for students that do not complete on-time

Student's Initials: _____ Date: _____ Initial only after you have had sufficient time to read and understand the information.

Federal Student Loan Debt

Calendar	Most recent	The percentage	The percentage	The average
Year	three year	of enrolled	of graduates in	amount of
	cohort default	students in	2019/20 who took	federal student
	rate, as reported	2019/20	out federal	loan debt of
	by the United	receiving	student loans to	2019/20
	State	federal student	pay for this	graduates who
	Department of	loans, in the	program.	took out federal
	Education. ¹	program.		student loans at
				this institution.
2020	4.5	81%	100%	\$9,923.00
2019	1.3	92%	89%	\$9,512.00

¹The percentage of students who defaulted on their federal student loans is called the Cohort Default Rate (CDR). It shows the percentage of this school's students who were more than 270 days (9 months) behind on their federal student loans within three years of when the first payment was due. This is the most recent CDR reported by the U.S. Department of Education.

Student's Initials: _____ Date: _____ Initial only after you have had sufficient time to read and understand the information.

Published: December 1, 2021	www.cbd.edu	Page 5 of 9
Surgical Technology	Pharmacy Technician AAS in Diagnostic Medical	Sonography
Medical Assistant AAS ir	n Physical Therapist Assistant AAS in Occupational '	Therapy Assistant
Dental Assistant A	AS in Magnetic Resonance Imaging AAS in Surgical	l Technology

BS in Health Science | AS in Health Information Technology



This fact sheet is filed with the Bureau for Private Postsecondary Education. Regardless of any information you may have relating to completion rates, placement rates, starting salaries, or license exam passage rates, this fact sheet contains the information as calculated pursuant to state law.

Any questions a student may have regarding this fact sheet that have not been satisfactorily answered by the institution may be directed to the Bureau for Private Postsecondary Education at 1747 N. Market Blvd., Suite 225, Sacramento, CA 95834, www.bppe.ca.gov, toll-free telephone number (888) 370-7589 or by fax (916) 263-1897.

Student Name - Print

Student Signature

School Official

Date

Date

Published: December 1, 2021

www.cbd.edu



Definitions

- "Number of Students Who Began the Program" means the number of students who began a program who were scheduled to complete the program within 100% of the published program length within the reporting calendar year and excludes all students who cancelled during the cancellation period.
- "Students Available for Graduation" is the number of students who began the program minus the number of students who have died, been incarcerated, or been called to active military duty.
- "Number of On-time Graduates" is the number of students who completed the program within 100% of the published program length within the reporting calendar year.
- "On-time Completion Rate" is the number of on-time graduates divided by the number of students available for graduation.
- "150% Graduates" is the number of students who completed the program within 150% of the program length (includes on-time graduates).
- "150% Completion Rate" is the number of students who completed the program in the reported calendar year within 150% of the published program length, including on-time graduates, divided by the number of students available for graduation.
- "Graduates Available for Employment" means the number of graduates minus the number of graduates unavailable for employment.
- "Graduates Unavailable for Employment" means the graduates who, after graduation, die, become incarcerated, are called to active military duty, are international students that leave the United States or do not have a visa allowing employment in the United States, or are continuing their education in an accredited or bureau-approved postsecondary institution.
- "Graduates Employed in the Field" means graduates who beginning within six months after a student completes the applicable educational program are gainfully employed, whose employment has been reported, and for whom the institution has documented verification of employment. For occupations for which the state requires passing an examination, the six months period begins after the announcement of the examination results for the first examination available after a student completes an applicable educational program.
- "Placement Rate Employed in the Field" is calculated by dividing the number of graduates gainfully employed in the field by the number of graduates available for employment.
- "Number of Graduates Taking Exam" is the number of graduates who took the first available exam in the reported calendar year.
- "First Available Exam Date" is the date for the first available exam after a student completed a program.

Published: December 1, 2021

www.cbd.edu



- "Passage Rate" is calculated by dividing the number of graduates who passed the exam by the number of graduates who took the reported licensing exam.
- "Number Who Passed First Available Exam" is the number of graduates who took and passed the first available licensing exam after completing the program.
- "Salary" is as reported by graduate or graduate's employer.
- "No Salary Information Reported" is the number of graduates for whom, after making reasonable attempts, the school was not able to obtain salary information.

Published: December 1, 2021

www.cbd.edu

CBDCollege

STUDENT'S RIGHT TO CANCEL

You have the right to cancel your program of instruction, without any penalty or obligations, through attendance at the first session or the seventh (7) calendar day after enrollment, whichever is later. After the end of the cancellation period, you also have the right to stop school at any time; and you have the right to receive a pro rata refund if you have completed 60 percent or less of the hours scheduled in the current payment period in your program through the last day of attendance.

Cancellation of this agreement can occur up to: _

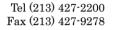
Date

- 1) Cancellation may occur when the student provides a written notice of cancellation at the following address: CBD College, 3699 Wilshire Blvd., Fourth Floor, Los Angeles, CA 90010. This can be done by mail or by hand delivery.
- 2) The written notice of cancellation, if sent by mail, is effective when deposited in the mail properly addressed with proper postage.
- 3) The written notice of cancellation need not take any particular form and, however expressed, it is effective if it shows that the student no longer wishes to be bound by the Enrollment Agreement.
- 4) If the Enrollment Agreement is cancelled the school will refund the student any money he/she paid, less a registration or administration fee not to exceed \$75.00, and less any deduction for equipment not returned in good condition, within 45 days after the notice of cancellation is received.
- 5) Cancellations due to denial of an applicant: If an applicant is denied enrollment by the institution, or if a prospective international student has his/her visa application denied, a full refund of all tuition and fees paid will be made to the applicant.
- 6) Cancellations due to program cancellation: If the institution cancels a program subsequent to a student's enrollment, the institution will refund all monies paid by the student.
- 7) Cancellation Prior to the Start of Class or No Show: If an applicant accepted by the institution cancels prior to the start of scheduled classes or never attends class (no-show), the institution will refund all monies paid, less a registration or administration fee not to exceed \$75.00.
- 8) Cancellation after the start of class: The policy for students who cancel after the start of the class are stated in the foregoing No. 1 of this section.

Published: December 1, 2021

www.cbd.edu

Page 9 of 9





SCHOOL PERFORMANCE FACT SHEET CALENDAR YEARS 2019 & 2020

Medical Assistant - 920 hours, 41 weeks

<u>On-Time Completion Rates (Graduation Rates)</u> <u>Includes data for the two calendar years prior to reporting</u>

Calendar Year	Number of Students Who Began the Program	Students Available for Graduation	Number of On-Time Graduates	On-time Completion Rate
2020	35	35	1	3%
2019	44	44	0	0%

Student's Initials: _____ Date: _____

Initial only after you have had sufficient time to read and understand the information.

Students Completing Within 150% of the Published Program Length

Calendar Year	Number of Students Who Began the Program	Students Available for Graduation	150% Graduates	150% Completion Rate
2020	35	35	29	83%
2019	44	44	37	84%

Student's Initials: _____ Date: _____ Initial only after you have had sufficient time to read and understand the information.

Published: December 1, 2021

www.cbd.edu



Job Placement Rates

Includes data for the two calendar years prior to reporting

Calendar Year	Number of Students Who Began Program	Number of Graduates	Graduates Available for Employment	Graduates Employed in the Field	Placement Rate % Employed in the Field
2020	35	29	29	18	62%
2019	44	37	37	27	73%

You may obtain from the institution a list of the employment positions determined to be in the field for which a student received education and training. You can obtain this information from Career Services Department.

Gainfully Employed Categories

Includes data for the two calendar years prior to reporting

Calendar Year	Graduate Employed in the FieldGraduates Employed in the Field at Least 3020-29 Hours Per WeekHours Per Week		-
2020	9	9	18
2019	3	24	27

Part-Time vs. Full-Time Employment

Single Position vs. Concurrent Aggregated Position

Calendar Year		Graduates Employed in the Field in Concurrent Aggregated Positions	
2020	18	0	18
2019	27	0	27

Published: December 1, 2021

www.cbd.edu

Page 2 of 9



Self-Employed / Freelance Positions

Calendar Year	Graduates Employed who are Self- Employed or Working Freelance	Total Graduates Employed in the Field
2020	0	18
2019	0	27

Institutional Employment

Calendar Year	Graduates Employed in the Field who are Employed by the Institution, an Employer Owned by the Institution, or an Employer who Shares Ownership with the Institution.	Total Graduates Employed in the Field
2020	0	18
2019	0	27

Student's Initials: _____ Date: _____ Initial only after you have had sufficient time to read and understand the information.

Published: December 1, 2021

www.cbd.edu

Page 3 of 9



License Examination Passage Rates - Not Applicable (includes data for the two calendar years prior to reporting)

It is not currently mandatory in state of California that graduates take any licensing or credentialing examination upon successful program completion.

Calendar Year	Number of Graduates in Calendar Year	Number of Graduates Taking Exam	Number Who Passed First Available Exam	Number Who Failed First Available Exam	Passage Rate
2020	N/A	N/A	N/A	N/A	N/A
2019	N/A	N/A	N/A	N/A	N/A

Student's Initials: Date:

Initial only after you have had sufficient time to read and understand the information.

Salary and Wage Information

(includes data for the two calendar years prior to reporting)

Annual salary and wages reported for graduates employed in the field.

	Graduates	Graduates	20,001	\$25,001	\$30,001	\$35,001	\$40,001	No Salary
Calendar	Available for	Employed	-	-	-	-	-	Information
Year	Employment	in Field	\$25,000	\$30,000	\$35,000	\$40,000	\$45,000	Reported
2020	29	18	9	4	4	0	1	0
2019	37	27	5	10	7	1	0	4

A list of sources used to substantiate salary disclosures is available from the school. You can obtain this information from the Career Services Department.

> Student's Initials: _____ Date: ____ Initial only after you have had sufficient time to read and understand the information.

www.cbd.edu



Cost of Educational Program

Total charges for the program for students completing on-time in 2020: \$15,597.00. Total charges may be higher for students that do not complete on-time.

Total charges for the program for students completing on-time in 2019: \$15,497.00. Total charges may be higher for students that do not complete on-time

Student's Initials: _____ Date: _____ Initial only after you have had sufficient time to read and understand the information.

Federal Student Loan Debt

Calendar	Most recent	The percentage	The percentage	The average
Year	three year	of enrolled	of graduates in	amount of
	cohort default	students in	2019/20 who took	federal student
	rate, as reported	2019/20	out federal	loan debt of
	by the United	receiving	student loans to	2019/20
	State	federal student	pay for this	graduates who
	Department of	loans, in the	program.	took out federal
	Education. ¹	program.		student loans at
				this institution.
2020	4.5	88%	93%	\$9,441.00
2019	1.3	96%	88%	\$9,546.00

¹The percentage of students who defaulted on their federal student loans is called the Cohort Default Rate (CDR). It shows the percentage of this school's students who were more than 270 days (9 months) behind on their federal student loans within three years of when the first payment was due. This is the most recent CDR reported by the U.S. Department of Education.

Student's Initials: _____ Date: _____ Initial only after you have had sufficient time to read and understand the information.

Published: December 1, 2021

www.cbd.edu

Page 5 of 9



This fact sheet is filed with the Bureau for Private Postsecondary Education. Regardless of any information you may have relating to completion rates, placement rates, starting salaries, or license exam passage rates, this fact sheet contains the information as calculated pursuant to state law.

Any questions a student may have regarding this fact sheet that have not been satisfactorily answered by the institution may be directed to the Bureau for Private Postsecondary Education at 1747 N. Market Blvd., Suite 225, Sacramento, CA 95834, www.bppe.ca.gov, toll-free telephone number (888) 370-7589 or by fax (916) 263-1897.

Student Name - Print

Student Signature

School Official

Date

Date

Published: December 1, 2021

www.cbd.edu

Page 6 of 9



Definitions

- "Number of Students Who Began the Program" means the number of students who began a program who were scheduled to complete the program within 100% of the published program length within the reporting calendar year and excludes all students who cancelled during the cancellation period.
- "Students Available for Graduation" is the number of students who began the program minus the number of students who have died, been incarcerated, or been called to active military duty.
- "Number of On-time Graduates" is the number of students who completed the program within 100% of the published program length within the reporting calendar year.
- "On-time Completion Rate" is the number of on-time graduates divided by the number of students available for graduation.
- "150% Graduates" is the number of students who completed the program within 150% of the program length (includes on-time graduates).
- "150% Completion Rate" is the number of students who completed the program in the reported calendar year within 150% of the published program length, including on-time graduates, divided by the number of students available for graduation.
- "Graduates Available for Employment" means the number of graduates minus the number of graduates unavailable for employment.
- "Graduates Unavailable for Employment" means the graduates who, after graduation, die, become incarcerated, are called to active military duty, are international students that leave the United States or do not have a visa allowing employment in the United States, or are continuing their education in an accredited or bureau-approved postsecondary institution.
- "Graduates Employed in the Field" means graduates who beginning within six months after a student completes the applicable educational program are gainfully employed, whose employment has been reported, and for whom the institution has documented verification of employment. For occupations for which the state requires passing an examination, the six months period begins after the announcement of the examination results for the first examination available after a student completes an applicable educational program.
- "Placement Rate Employed in the Field" is calculated by dividing the number of graduates gainfully employed in the field by the number of graduates available for employment.
- "Number of Graduates Taking Exam" is the number of graduates who took the first available exam in the reported calendar year.
- "First Available Exam Date" is the date for the first available exam after a student completed a program.

Published: December 1, 2021

www.cbd.edu

Page 7 of 9



- "Passage Rate" is calculated by dividing the number of graduates who passed the exam by the number of graduates who took the reported licensing exam.
- "Number Who Passed First Available Exam" is the number of graduates who took and passed the first available licensing exam after completing the program.
- "Salary" is as reported by graduate or graduate's employer.
- "No Salary Information Reported" is the number of graduates for whom, after making reasonable attempts, the school was not able to obtain salary information.

Published: December 1, 2021

www.cbd.edu

Page 8 of 9

CBDCollege

STUDENT'S RIGHT TO CANCEL

You have the right to cancel your program of instruction, without any penalty or obligations, through attendance at the first session or the seventh (7) calendar day after enrollment, whichever is later. After the end of the cancellation period, you also have the right to stop school at any time; and you have the right to receive a pro rata refund if you have completed 60 percent or less of the hours scheduled in the current payment period in your program through the last day of attendance.

Cancellation of this agreement can occur up to: _

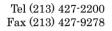
Date

- 1) Cancellation may occur when the student provides a written notice of cancellation at the following address: CBD College, 3699 Wilshire Blvd., Fourth Floor, Los Angeles, CA 90010. This can be done by mail or by hand delivery.
- 2) The written notice of cancellation, if sent by mail, is effective when deposited in the mail properly addressed with proper postage.
- 3) The written notice of cancellation need not take any particular form and, however expressed, it is effective if it shows that the student no longer wishes to be bound by the Enrollment Agreement.
- 4) If the Enrollment Agreement is cancelled the school will refund the student any money he/she paid, less a registration or administration fee not to exceed \$75.00, and less any deduction for equipment not returned in good condition, within 45 days after the notice of cancellation is received.
- 5) Cancellations due to denial of an applicant: If an applicant is denied enrollment by the institution, or if a prospective international student has his/her visa application denied, a full refund of all tuition and fees paid will be made to the applicant.
- 6) Cancellations due to program cancellation: If the institution cancels a program subsequent to a student's enrollment, the institution will refund all monies paid by the student.
- 7) Cancellation Prior to the Start of Class or No Show: If an applicant accepted by the institution cancels prior to the start of scheduled classes or never attends class (no-show), the institution will refund all monies paid, less a registration or administration fee not to exceed \$75.00.
- 8) Cancellation after the start of class: The policy for students who cancel after the start of the class are stated in the foregoing No. 1 of this section.

Published: December 1, 2021

www.cbd.edu

Page 9 of 9





SCHOOL PERFORMANCE FACT SHEET **CALENDAR YEARS 2019 & 2020**

Pharmacy Technician - 720 hours, 36 weeks

On-Time Completion Rates (Graduation Rates) Includes data for the two calendar years prior to reporting

Calendar Year	Number of Students Who Began the Program	Students Available for Graduation	Number of On-Time Graduates	On-time Completion Rate
2020	17	17	1	6%
2019	25	25	5	20%

Student's Initials: _____ Date: ____

Initial only after you have had sufficient time to read and understand the information.

Students Completing Within 150% of the Published Program Length

Calendar Year	Number of Students Who Began the Program	Students Available for Graduation	150% Graduates	150% Completion Rate
2020	17	17	11	65%
2019	25	25	20	80%

Student's Initials: Date: Initial only after you have had sufficient time to read and understand the information.

Published: December 1, 2021	www.cbd.edu	Page 1 of 9
Surgical Technology	Pharmacy Technician AAS in Diagnostic Medical	l Sonography
Medical Assistant AAS in]	Physical Therapist Assistant AAS in Occupational	Therapy Assistant

Dental Assistant | AAS in Magnetic Resonance Imaging | AAS in Surgical Technology

BS in Health Science | AS in Health Information Technology



Job Placement Rates

Includes data for the two calendar years prior to reporting

Calendar Year	Number of Students Who Began Program	Number of Graduates	Graduates Available for Employment	Graduates Employed in the Field	Placement Rate % Employed in the Field
2020	17	11	11	8	73%
2019	25	20	20	12	60%

You may obtain from the institution a list of the employment positions determined to be in the field for which a student received education and training. You can obtain this information from Career Services Department.

Gainfully Employed Categories

Includes data for the two calendar years prior to reporting

CalendarGraduate Employed in the FieldYear20-29 Hours Per Week		Graduates Employed in the Field at Least 30 Hours Per Week	Total Graduates Employed in the Field
2020	3	5	8
2019	5	7	12

Part-Time vs. Full-Time Employment

Single Position vs. Concurrent Aggregated Position

Calendar Year		Graduates Employed in the Field in Concurrent Aggregated Positions	I otal (Fraduates
2020	8	0	8
2019	12	0	12

Published: December 1, 2021

www.cbd.edu



Self-Employed / Freelance Positions

Calendar Year	Graduates Employed who are Self- Employed or Working Freelance	Total Graduates Employed in the Field
2020	0	8
2019	0	12

Institutional Employment

Calendar Year	Graduates Employed in the Field who are Employed by the Institution, an Employer Owned by the Institution, or an Employer who Shares Ownership with the Institution.	Total Graduates Employed in the Field
2020	0	8
2019	0	12

Student's Initials: _____ Date: _____ Initial only after you have had sufficient time to read and understand the information.

Published: December 1, 2021

www.cbd.edu



License Examination Passage Rates - Not Applicable (includes data for the two calendar years prior to reporting)

It is not currently mandatory in state of California that graduates take any licensing or credentialing examination upon successful program completion.

Calendar Year	Number of Graduates in Calendar Year	Number of Graduates Taking Exam	Number Who Passed First Available Exam	Number Who Failed First Available Exam	Passage Rate
2020	N/A	N/A	N/A	N/A	N/A
2019	N/A	N/A	N/A	N/A	N/A

Student's Initials: _____ Date: _____

Initial only after you have had sufficient time to read and understand the information.

Salary and Wage Information

(includes data for the two calendar years prior to reporting)

Annual salary and wages reported for graduates employed in the field.

Calendar	Graduates			\$20,001	\$25,001	\$30,001	\$35,001	No Salary
Year	Available for	Employed	-	-	-	-	-	Information
rear	Employment	in Field	\$20,000	\$25 <i>,</i> 000	\$30,000	\$35 <i>,</i> 000	\$40,000	Reported
2020	11	8	0	2	1	2	0	3
2019	20	12	1	1	2	3	1	4

A list of sources used to substantiate salary disclosures is available from the school. You can obtain this information from the Career Services Department.

> Student's Initials: _____ Date: ____ Initial only after you have had sufficient time to read and understand the information.

Published: December 1, 2021	www.cbd.edu	Page 4 of 9
8 8	Pharmacy Technician AAS in Diagnostic Medical So Physical Therapist Assistant AAS in Occupational Th	

Dental Assistant | AAS in Magnetic Resonance Imaging | AAS in Surgical Technology BS in Health Science | AS in Health Information Technology



Cost of Educational Program

Total charges for the program for students completing on-time in 2020: \$12,478.00. Total charges may be higher for students that do not complete on-time.

Total charges for the program for students completing on-time in 2019: \$12,398.00. Total charges may be higher for students that do not complete on-time

> Student's Initials: _____ Date: _____ Initial only after you have had sufficient time to read and understand the information.

Federal Student Loan Debt

Calendar	Most recent	The percentage	The percentage	The average
Year	three year	of enrolled	of graduates in	amount of
	cohort default	students in	2019/20 who took	federal student
	rate, as reported	2019/20	out federal	loan debt of
	by the United	receiving	student loans to	2019/20
	State	federal student	pay for this	graduates who
	Department of	loans, in the	program.	took out federal
	Education. ¹	program.		student loans at
				this institution.
2020	4.5	82%	80%	\$7,921.00
2019	1.3	98%	95%	\$7,992.00

¹The percentage of students who defaulted on their federal student loans is called the Cohort Default Rate (CDR). It shows the percentage of this school's students who were more than 270 days (9 months) behind on their federal student loans within three years of when the first payment was due. This is the most recent CDR reported by the U.S. Department of Education.

Student's Initials: _____ Date: _____ Initial only after you have had sufficient time to read and understand the information.

Published: December 1, 2021	www.cbd.edu	Page 5 of 9
Surgical Technology	Pharmacy Technician AAS in Diagnostic Medical	Sonography
Medical Assistant AAS ir	n Physical Therapist Assistant AAS in Occupational '	Therapy Assistant
Dental Assistant A	AS in Magnetic Resonance Imaging AAS in Surgical	l Technology

BS in Health Science | AS in Health Information Technology



This fact sheet is filed with the Bureau for Private Postsecondary Education. Regardless of any information you may have relating to completion rates, placement rates, starting salaries, or license exam passage rates, this fact sheet contains the information as calculated pursuant to state law.

Any questions a student may have regarding this fact sheet that have not been satisfactorily answered by the institution may be directed to the Bureau for Private Postsecondary Education at 1747 N. Market Blvd., Suite 225, Sacramento, CA 95834, www.bppe.ca.gov, toll-free telephone number (888) 370-7589 or by fax (916) 263-1897.

Student Name - Print

Student Signature

School Official

Date

Date

Published: December 1, 2021

www.cbd.edu



Definitions

- "Number of Students Who Began the Program" means the number of students who began a program who were scheduled to complete the program within 100% of the published program length within the reporting calendar year and excludes all students who cancelled during the cancellation period.
- "Students Available for Graduation" is the number of students who began the program minus the number of students who have died, been incarcerated, or been called to active military duty.
- "Number of On-time Graduates" is the number of students who completed the program within 100% of the published program length within the reporting calendar year.
- "On-time Completion Rate" is the number of on-time graduates divided by the number of students available for graduation.
- "150% Graduates" is the number of students who completed the program within 150% of the program length (includes on-time graduates).
- "150% Completion Rate" is the number of students who completed the program in the reported calendar year within 150% of the published program length, including on-time graduates, divided by the number of students available for graduation.
- "Graduates Available for Employment" means the number of graduates minus the number of graduates unavailable for employment.
- "Graduates Unavailable for Employment" means the graduates who, after graduation, die, become incarcerated, are called to active military duty, are international students that leave the United States or do not have a visa allowing employment in the United States, or are continuing their education in an accredited or bureau-approved postsecondary institution.
- "Graduates Employed in the Field" means graduates who beginning within six months after a student completes the applicable educational program are gainfully employed, whose employment has been reported, and for whom the institution has documented verification of employment. For occupations for which the state requires passing an examination, the six months period begins after the announcement of the examination results for the first examination available after a student completes an applicable educational program.
- "Placement Rate Employed in the Field" is calculated by dividing the number of graduates gainfully employed in the field by the number of graduates available for employment.
- "Number of Graduates Taking Exam" is the number of graduates who took the first available exam in the reported calendar year.
- "First Available Exam Date" is the date for the first available exam after a student completed a program.

Published: December 1, 2021

www.cbd.edu



- "Passage Rate" is calculated by dividing the number of graduates who passed the exam by the number of graduates who took the reported licensing exam.
- "Number Who Passed First Available Exam" is the number of graduates who took and passed the first available licensing exam after completing the program.
- "Salary" is as reported by graduate or graduate's employer.
- "No Salary Information Reported" is the number of graduates for whom, after making reasonable attempts, the school was not able to obtain salary information.

Published: December 1, 2021

www.cbd.edu

CBDCollege

STUDENT'S RIGHT TO CANCEL

You have the right to cancel your program of instruction, without any penalty or obligations, through attendance at the first session or the seventh (7) calendar day after enrollment, whichever is later. After the end of the cancellation period, you also have the right to stop school at any time; and you have the right to receive a pro rata refund if you have completed 60 percent or less of the hours scheduled in the current payment period in your program through the last day of attendance.

Cancellation of this agreement can occur up to: _

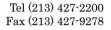
Date

- 1) Cancellation may occur when the student provides a written notice of cancellation at the following address: CBD College, 3699 Wilshire Blvd., Fourth Floor, Los Angeles, CA 90010. This can be done by mail or by hand delivery.
- 2) The written notice of cancellation, if sent by mail, is effective when deposited in the mail properly addressed with proper postage.
- 3) The written notice of cancellation need not take any particular form and, however expressed, it is effective if it shows that the student no longer wishes to be bound by the Enrollment Agreement.
- 4) If the Enrollment Agreement is cancelled the school will refund the student any money he/she paid, less a registration or administration fee not to exceed \$75.00, and less any deduction for equipment not returned in good condition, within 45 days after the notice of cancellation is received.
- 5) Cancellations due to denial of an applicant: If an applicant is denied enrollment by the institution, or if a prospective international student has his/her visa application denied, a full refund of all tuition and fees paid will be made to the applicant.
- 6) Cancellations due to program cancellation: If the institution cancels a program subsequent to a student's enrollment, the institution will refund all monies paid by the student.
- 7) Cancellation Prior to the Start of Class or No Show: If an applicant accepted by the institution cancels prior to the start of scheduled classes or never attends class (no-show), the institution will refund all monies paid, less a registration or administration fee not to exceed \$75.00.
- 8) Cancellation after the start of class: The policy for students who cancel after the start of the class are stated in the foregoing No. 1 of this section.

Published: December 1, 2021

www.cbd.edu

Page 9 of 9





SCHOOL PERFORMANCE FACT SHEET **CALENDAR YEARS 2019 & 2020**

Surgical Technology - 1520 hours, 61 weeks

On-Time Completion Rates (Graduation Rates) Includes data for the two calendar years prior to reporting

Calendar Year	Number of Students Who Began the Program	Students Available for Graduation	Number of On-Time Graduates	On-time Completion Rate
2020	55	55	0	0%
2019	48	48	0	0%

Student's Initials: _____ Date: _____

Initial only after you have had sufficient time to read and understand the information.

Students Completing Within 150% of the Published Program Length

Calendar Year	Number of Students Who Began the Program	Students Available for Graduation	150% Graduates	150% Completion Rate
2020	55	55	26	47%
2019	48	48	26	54%
2018	78	78	46	59%
2017	70	70	46	69%

Student's Initials: _____ Date: _____

Initial only after you have had sufficient time to read and understand the information.

Published: December 1, 2021

www.cbd.edu

Page 1 of 9



Job Placement Rates

Includes data for the two calendar years prior to reporting

Calendar Year	Number of Students Who Began Program	Number of Graduates	Graduates Available for Employment	Graduates Employed in the Field	Placement Rate % Employed in the Field
2020	55	26	26	18	69%
2019	48	26	26	18	69%

You may obtain from the institution a list of the employment positions determined to be in the field for which a student received education and training. You can obtain this information from Career Services Department.

Gainfully Employed Categories

Includes data for the two calendar years prior to reporting

Calendar Year		13 18			
2020	5	13	18		
2019	3	15	18		

Part-Time vs. Full-Time Employment

Single Position vs. Concurrent Aggregated Position

Calendar Year		Graduates Employed in the Field in Concurrent Aggregated Positions	
2020	17	0	18
2019	18	0	18

Published: December 1, 2021

www.cbd.edu



Self-Employed / Freelance Positions

Calendar Year	Graduates Employed who are Self- Employed or Working Freelance	Total Graduates Employed in the Field
2020	0	18
2019	0	18

Institutional Employment

Calendar Year	Graduates Employed in the Field who are Employed by the Institution, an Employer Owned by the Institution, or an Employer who Shares Ownership with the Institution.	Total Graduates Employed in the Field
2020	0	18
2019	0	18

Student's Initials: _____ Date: _____ Initial only after you have had sufficient time to read and understand the information.

Published: December 1, 2021

www.cbd.edu

Page 3 of 9



License Examination Passage Rates - Not Applicable (includes data for the two calendar years prior to reporting)

It is not currently mandatory in state of California that graduates take any licensing or credentialing examination upon successful program completion.

Calendar Year	Number of Graduates in Calendar Year	Number of Graduates Taking Exam	Number Who Passed First Available Exam	Number Who Failed First Available Exam	Passage Rate
2020	N/A	N/A	N/A	N/A	N/A
2019	N/A	N/A	N/A	N/A	N/A

Student's Initials: Date:

Initial only after you have had sufficient time to read and understand the information.

Salary and Wage Information

(includes data for the two calendar years prior to reporting)

Annual salary and wages reported for graduates employed in the field.

Calendar Year	Graduates Available for Employment	Employed	\$15,001 - \$20,000	\$20,001 - \$25,000	\$25,001 - \$30,000	\$30,001 - \$35,000
2020	28	18	0	1	0	1
2019	26	18	0	1	1	2

Calendar	\$35,001	\$40,001	\$45,001	\$50,001	\$60,001	No Salary
	-	-	-	-	-	Information
Year	\$40,000	\$45,000	\$50,000	\$55,000	\$65,000	Reported
2020	1	3	3	0	0	9
2019	4	3	4	0	0	3

A list of sources used to substantiate salary disclosures is available from the school. You can obtain this information from the Career Services Department.

Student's Initials: _____ Date: ____

Initial only after you have had sufficient time to read and understand the information.

Published: December 1, 2021

www.cbd.edu

CBDCollege

Tel (213) 427-2200 Fax (213) 427-9278

Cost of Educational Program

Total charges for the program for students completing on-time in 2020: \$25,789.00. Total charges may be higher for students that do not complete on-time.

Total charges for the program for students completing on-time in 2019: \$25,789.00. Total charges may be higher for students that do not complete on-time.

> Student's Initials: _____ Date: _____ Initial only after you have had sufficient time to read and understand the information.

Federal Student Loan Debt

Calendar	Most recent	The percentage	The percentage	The average
Year	three year	of enrolled	of graduates in	amount of
	cohort default	students in	2019/20 who took	federal student
	rate, as reported	2019/20	out federal	loan debt of
	by the United	receiving	student loans to	2019/20
	State	federal student	pay for this	graduates who
	Department of	loans, in the	program.	took out federal
	Education. ¹	program.		student loans at
				this institution.
2020	4.5	86%	89%	\$12,674.00
2019	1.3	95%	81%	\$15,261.00

¹The percentage of students who defaulted on their federal student loans is called the Cohort Default Rate (CDR). It shows the percentage of this school's students who were more than 270 days (9 months) behind on their federal student loans within three years of when the first payment was due. This is the most recent CDR reported by the U.S. Department of Education.

Student's Initials: _____ Date: _____ Initial only after you have had sufficient time to read and understand the information.

Published: December 1, 2021

www.cbd.edu

Page 5 of 9



This fact sheet is filed with the Bureau for Private Postsecondary Education. Regardless of any information you may have relating to completion rates, placement rates, starting salaries, or license exam passage rates, this fact sheet contains the information as calculated pursuant to state law.

Any questions a student may have regarding this fact sheet that have not been satisfactorily answered by the institution may be directed to the Bureau for Private Postsecondary Education at 1747 N. Market Blvd., Suite 225, Sacramento, CA 95834, www.bppe.ca.gov, toll-free telephone number (888) 370-7589 or by fax (916) 263-1897.

Student Name - Print

Student Signature

School Official

Date

Date

Published: December 1, 2021

www.cbd.edu

Page 6 of 9



Definitions

- "Number of Students Who Began the Program" means the number of students who began a program who were scheduled to complete the program within 100% of the published program length within the reporting calendar year and excludes all students who cancelled during the cancellation period.
- "Students Available for Graduation" is the number of students who began the program minus the number of students who have died, been incarcerated, or been called to active military duty.
- "Number of On-time Graduates" is the number of students who completed the program within 100% of the published program length within the reporting calendar year.
- "On-time Completion Rate" is the number of on-time graduates divided by the number of students available for graduation.
- "150% Graduates" is the number of students who completed the program within 150% of the program length (includes on-time graduates).
- "150% Completion Rate" is the number of students who completed the program in the reported calendar year within 150% of the published program length, including on-time graduates, divided by the number of students available for graduation.
- "Graduates Available for Employment" means the number of graduates minus the number of graduates unavailable for employment.
- "Graduates Unavailable for Employment" means the graduates who, after graduation, die, become incarcerated, are called to active military duty, are international students that leave the United States or do not have a visa allowing employment in the United States, or are continuing their education in an accredited or bureau-approved postsecondary institution.
- "Graduates Employed in the Field" means graduates who beginning within six months after a student completes the applicable educational program are gainfully employed, whose employment has been reported, and for whom the institution has documented verification of employment. For occupations for which the state requires passing an examination, the six months period begins after the announcement of the examination results for the first examination available after a student completes an applicable educational program.
- "Placement Rate Employed in the Field" is calculated by dividing the number of graduates gainfully employed in the field by the number of graduates available for employment.
- "Number of Graduates Taking Exam" is the number of graduates who took the first available exam in the reported calendar year.
- "First Available Exam Date" is the date for the first available exam after a student completed a program.

Published: December 1, 2021

www.cbd.edu

Page 7 of 9



- "Passage Rate" is calculated by dividing the number of graduates who passed the exam by the number of graduates who took the reported licensing exam.
- "Number Who Passed First Available Exam" is the number of graduates who took and passed the first available licensing exam after completing the program.
- "Salary" is as reported by graduate or graduate's employer.
- "No Salary Information Reported" is the number of graduates for whom, after making reasonable attempts, the school was not able to obtain salary information.

Published: December 1, 2021

www.cbd.edu

Page 8 of 9

CBDCollege

STUDENT'S RIGHT TO CANCEL

You have the right to cancel your program of instruction, without any penalty or obligations, through attendance at the first session or the seventh (7) calendar day after enrollment, whichever is later. After the end of the cancellation period, you also have the right to stop school at any time; and you have the right to receive a pro rata refund if you have completed 60 percent or less of the hours scheduled in the current payment period in your program through the last day of attendance.

Cancellation of this agreement can occur up to: _

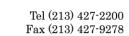
Date

- 1) Cancellation may occur when the student provides a written notice of cancellation at the following address: CBD College, 3699 Wilshire Blvd., Fourth Floor, Los Angeles, CA 90010. This can be done by mail or by hand delivery.
- 2) The written notice of cancellation, if sent by mail, is effective when deposited in the mail properly addressed with proper postage.
- 3) The written notice of cancellation need not take any particular form and, however expressed, it is effective if it shows that the student no longer wishes to be bound by the Enrollment Agreement.
- 4) If the Enrollment Agreement is cancelled the school will refund the student any money he/she paid, less a registration or administration fee not to exceed \$75.00, and less any deduction for equipment not returned in good condition, within 45 days after the notice of cancellation is received.
- 5) Cancellations due to denial of an applicant: If an applicant is denied enrollment by the institution, or if a prospective international student has his/her visa application denied, a full refund of all tuition and fees paid will be made to the applicant.
- 6) Cancellations due to program cancellation: If the institution cancels a program subsequent to a student's enrollment, the institution will refund all monies paid by the student.
- 7) Cancellation Prior to the Start of Class or No Show: If an applicant accepted by the institution cancels prior to the start of scheduled classes or never attends class (no-show), the institution will refund all monies paid, less a registration or administration fee not to exceed \$75.00.
- 8) Cancellation after the start of class: The policy for students who cancel after the start of the class are stated in the foregoing No. 1 of this section.

Published: December 1, 2021

www.cbd.edu

Page 9 of 9





SCHOOL PERFORMANCE FACT SHEET CALENDAR YEARS 2019 & 2020

AAS in Diagnostic Medical Sonography - 2250 hours, 86 weeks

<u>On-Time Completion Rates (Graduation Rates)</u> <u>Includes data for the two calendar years prior to reporting</u>

Calendar Year	Number of Students Who Began the Program	Students Available for Graduation	Number of On-Time Graduates	On-time Completion Rate
2020	121	121	78	64%
2019	93	93	73	79%

Student's Initials: _____ Date: _____

Initial only after you have had sufficient time to read and understand the information.

Students Completing Within 150% of the Published Program Length

Calendar Year	Number of Students Who Began the Program	Students Available for Graduation	150% Graduates	150% Completion Rate
2020	121	121	119	98%
2019	93	93	92	99%
2018	125	125	122	98%
2017	77	77	61	79%

Student's Initials:	Date:
---------------------	-------

Initial only after you have had sufficient time to read and understand the information.

Published: December 1, 2021

www.cbd.edu

Page 1 of 9



Job Placement Rates

Includes data for the two calendar years prior to reporting

Calendar Year	Number of Students Who Began Program	Number of Graduates	Graduates Available for Employment	Graduates Employed in the Field	Placement Rate % Employed in the Field
2020	121	119	119	66	55%
2019	93	92	92	61	66%

You may obtain from the institution a list of the employment positions determined to be in the field for which a student received education and training. You can obtain this information from Career Services Department.

Gainfully Employed Categories

Includes data for the two calendar years prior to reporting

Calendar Year	Graduate Employed in the Field 20-29 Hours Per Week	Graduates Employed in the Field at Least 30 Hours Per Week	Total Graduates Employed in the Field
2020	26	40	66
2019	22	39	61

Part-Time vs. Full-Time Employment

Single Position vs. Concurrent Aggregated Position

Calendar Year		Graduates Employed in the Field in Concurrent Aggregated Positions	
2020	66	0	66
2019	61	0	61

Published: December 1, 2021

www.cbd.edu



Self-Employed / Freelance Positions

Calendar Year	Graduates Employed who are Self- Employed or Working Freelance	Total Graduates Employed in the Field
2020	0	66
2019	0	61

Institutional Employment

Calendar Year	Graduates Employed in the Field who are Employed by the Institution, an Employer Owned by the Institution, or an Employer who Shares Ownership with the Institution.	Total Graduates Employed in the Field
2020	0	66
2019	0	61

Student's Initials: _____ Date: _____ Initial only after you have had sufficient time to read and understand the information.

Published: December 1, 2021

www.cbd.edu

Page 3 of 9



License Examination Passage Rates - Not Applicable (includes data for the two calendar years prior to reporting)

It is not currently mandatory in state of California that graduates take any licensing or credentialing examination upon successful program completion.

Calendar Year	Number of Graduates in Calendar Year	Number of Graduates Taking Exam	Number Who Passed First Available Exam	Number Who Failed First Available Exam	Passage Rate
2020	N/A	N/A	N/A	N/A	N/A
2019	N/A	N/A	N/A	N/A	N/A

Student's Initials: Date:

Initial only after you have had sufficient time to read and understand the information.

Salary and Wage Information

(includes data for the two calendar years prior to reporting)

Annual salary and wages reported for graduates employed in the field.

Voar	Graduates Available for Employment	Employed	-	-	-	-	-	-	-
2020	119	66	1	15	4	4	1	8	7
2019	92	61	3	10	2	3	3	5	2

Calendar	\$50,001	\$55,001	\$60,001	\$65,001	\$70,001	\$75,001	\$80,001	\$85,001	No Salary
	-	-	-	-	-	-	-	-	Information
Year	\$55,000	\$60,000	\$65,000	\$70,000	\$75,000	\$80,000	\$85,000	\$90,000	Reported
2020	7	2	2	3	7	2	0	1	5
2019	18	5	2	3	3	1	1	0	0

A list of sources used to substantiate salary disclosures is available from the school. You can obtain this information from the Career Services Department.

Student's Initials: _____ Date: ____

Initial only after you have had sufficient time to read and understand the information.

Published: December 1, 2021

www.cbd.edu



Cost of Educational Program

Total charges for the program for students completing on-time in 2020: \$42,160.00. Total charges may be higher for students that do not complete on-time.

Total charges for the program for students completing on-time in 2019: \$39,993.00. Total charges may be higher for students that do not complete on-time

> Student's Initials: _____ Date: _____ Initial only after you have had sufficient time to read and understand the information.

Federal Student Loan Debt

Calendar	Most recent	The percentage	The percentage	The average
Year	three year	of enrolled	of graduates in	amount of
	cohort default	students in	2019/20 who took	federal student
	rate, as reported	2019/20	out federal	loan debt of
	by the United	receiving	student loans to	2019/20
	State	federal student	pay for this	graduates who
	Department of	loans, in the	program.	took out federal
	Education. ¹	program.		student loans at
				this institution.
2020	4.5	78%	89%	\$29,186.00
2019	1.3	93%	91%	\$19,482.00

¹The percentage of students who defaulted on their federal student loans is called the Cohort Default Rate (CDR). It shows the percentage of this school's students who were more than 270 days (9 months) behind on their federal student loans within three years of when the first payment was due. This is the most recent CDR reported by the U.S. Department of Education.

Student's Initials: _____ Date: _____ Initial only after you have had sufficient time to read and understand the information.

Published: December 1, 2021	www.cbd.edu	Page 5 of 9
Surgical Technology	Pharmacy Technician AAS in Diagnostic Medical Sonography	



This fact sheet is filed with the Bureau for Private Postsecondary Education. Regardless of any information you may have relating to completion rates, placement rates, starting salaries, or license exam passage rates, this fact sheet contains the information as calculated pursuant to state law.

Any questions a student may have regarding this fact sheet that have not been satisfactorily answered by the institution may be directed to the Bureau for Private Postsecondary Education at 1747 N. Market Blvd., Suite 225, Sacramento, CA 95834, www.bppe.ca.gov, toll-free telephone number (888) 370-7589 or by fax (916) 263-1897.

Student Name - Print

Student Signature

School Official

Date

Date

Published: December 1, 2021

www.cbd.edu

Page 6 of 9



Definitions

- "Number of Students Who Began the Program" means the number of students who began a program who were scheduled to complete the program within 100% of the published program length within the reporting calendar year and excludes all students who cancelled during the cancellation period.
- "Students Available for Graduation" is the number of students who began the program minus the number of students who have died, been incarcerated, or been called to active military duty.
- "Number of On-time Graduates" is the number of students who completed the program within 100% of the published program length within the reporting calendar year.
- "On-time Completion Rate" is the number of on-time graduates divided by the number of students available for graduation.
- "150% Graduates" is the number of students who completed the program within 150% of the program length (includes on-time graduates).
- "150% Completion Rate" is the number of students who completed the program in the reported calendar year within 150% of the published program length, including on-time graduates, divided by the number of students available for graduation.
- "Graduates Available for Employment" means the number of graduates minus the number of graduates unavailable for employment.
- "Graduates Unavailable for Employment" means the graduates who, after graduation, die, become incarcerated, are called to active military duty, are international students that leave the United States or do not have a visa allowing employment in the United States, or are continuing their education in an accredited or bureau-approved postsecondary institution.
- "Graduates Employed in the Field" means graduates who beginning within six months after a student completes the applicable educational program are gainfully employed, whose employment has been reported, and for whom the institution has documented verification of employment. For occupations for which the state requires passing an examination, the six months period begins after the announcement of the examination results for the first examination available after a student completes an applicable educational program.
- "Placement Rate Employed in the Field" is calculated by dividing the number of graduates gainfully employed in the field by the number of graduates available for employment.
- "Number of Graduates Taking Exam" is the number of graduates who took the first available exam in the reported calendar year.
- "First Available Exam Date" is the date for the first available exam after a student completed a program.

Published: December 1, 2021

www.cbd.edu

Page 7 of 9



- "Passage Rate" is calculated by dividing the number of graduates who passed the exam by the number of graduates who took the reported licensing exam.
- "Number Who Passed First Available Exam" is the number of graduates who took and passed the first available licensing exam after completing the program.
- "Salary" is as reported by graduate or graduate's employer.
- "No Salary Information Reported" is the number of graduates for whom, after making reasonable attempts, the school was not able to obtain salary information.

Published: December 1, 2021

www.cbd.edu

CBDCollege

STUDENT'S RIGHT TO CANCEL

You have the right to cancel your program of instruction, without any penalty or obligations, through attendance at the first session or the seventh (7) calendar day after enrollment, whichever is later. After the end of the cancellation period, you also have the right to stop school at any time; and you have the right to receive a pro rata refund if you have completed 60 percent or less of the hours scheduled in the current payment period in your program through the last day of attendance.

Cancellation of this agreement can occur up to: _

Date

- 1) Cancellation may occur when the student provides a written notice of cancellation at the following address: CBD College, 3699 Wilshire Blvd., Fourth Floor, Los Angeles, CA 90010. This can be done by mail or by hand delivery.
- 2) The written notice of cancellation, if sent by mail, is effective when deposited in the mail properly addressed with proper postage.
- 3) The written notice of cancellation need not take any particular form and, however expressed, it is effective if it shows that the student no longer wishes to be bound by the Enrollment Agreement.
- 4) If the Enrollment Agreement is cancelled the school will refund the student any money he/she paid, less a registration or administration fee not to exceed \$75.00, and less any deduction for equipment not returned in good condition, within 45 days after the notice of cancellation is received.
- 5) Cancellations due to denial of an applicant: If an applicant is denied enrollment by the institution, or if a prospective international student has his/her visa application denied, a full refund of all tuition and fees paid will be made to the applicant.
- 6) Cancellations due to program cancellation: If the institution cancels a program subsequent to a student's enrollment, the institution will refund all monies paid by the student.
- 7) Cancellation Prior to the Start of Class or No Show: If an applicant accepted by the institution cancels prior to the start of scheduled classes or never attends class (no-show), the institution will refund all monies paid, less a registration or administration fee not to exceed \$75.00.
- 8) Cancellation after the start of class: The policy for students who cancel after the start of the class are stated in the foregoing No. 1 of this section.

Published: December 1, 2021

www.cbd.edu



SCHOOL PERFORMANCE FACT SHEET CALENDAR YEARS 2019 & 2020

A.S. in Health Information Technology - 91 Quarter Credits, 77 weeks

<u>On-Time Completion Rates (Graduation Rates)</u> <u>Includes data for the two calendar years prior to reporting</u>

Calendar Year	Number of Students Who Began the Program	Students Available for Graduation	Number of On-Time Graduates	On-time Completion Rate
2020	*	*	*	*
2019	*	*	*	*

Student's Initials: _____ Date: _____

Initial only after you have had sufficient time to read and understand the information.

Students Completing Within 150% of the Published Program Length

Calendar Year	Number of Students Who Began the Program	Students Available for Graduation	150% Graduates	150% Completion Rate
2020	*	*	*	*
2019	*	*	*	*
2018	*	*	*	*
2017	*	*	*	*

Student's Initials: _	Date:
-----------------------	-------

Initial only after you have had sufficient time to read and understand the information.

Published: December 1, 2021

www.cbd.edu

Page 1 of 9



Job Placement Rates

Includes data for the two calendar years prior to reporting

Calendar Year	Number of Students Who Began Program	Number of Graduates	Graduates Available for Employment	Graduates Employed in the Field	Placement Rate % Employed in the Field
2020	*	*	*	*	*
2019	*	*	*	*	*

You may obtain from the institution a list of the employment positions determined to be in the field for which a student received education and training. You can obtain this information from Career Services Department.

Gainfully Employed Categories

Includes data for the two calendar years prior to reporting

Calendar Year	Graduate Employed in the Field 20-29 Hours Per Week	Graduates Employed in the Field at Least 30 Hours Per Week	Total Graduates Employed in the Field
2020	*	*	*
2019	*	*	*

Part-Time vs. Full-Time Employment

Single Position vs. Concurrent Aggregated Position

Calendar Year		Graduates Employed in the Field in Concurrent Aggregated Positions	Total Graduates Employed in the Field
2020	*	*	*
2019	*	*	*

Published: December 1, 2021

www.cbd.edu



Self-Employed / Freelance Positions

Calendar Year	Graduates Employed who are Self- Employed or Working Freelance	Total Graduates Employed in the Field
2020	*	*
2019	*	*

Institutional Employment

Calendar Year	Graduates Employed in the Field who are Employed by the Institution, an Employer Owned by the Institution, or an Employer who Shares Ownership with the Institution.	Total Graduates Employed in the Field
2020	*	*
2019	*	*

Student's Initials: _____ Date: _____ Initial only after you have had sufficient time to read and understand the information.

Published: December 1, 2021

www.cbd.edu

Page 3 of 9



<u>License Examination Passage Rates – Not Applicable</u> (*includes data for the two calendar years prior to reporting*)

It is not currently mandatory in state of California that graduates take any licensing or credentialing examination upon successful program completion.

Calendar Year	Number of Graduates in Calendar Year	Number of Graduates Taking Exam	Number Who Passed First Available Exam	Number Who Failed First Available Exam	Passage Rate
	I Cui				
2020	*	*	*	*	*

Student's Initials: _____ Date: ____

Initial only after you have had sufficient time to read and understand the information.

Salary and Wage Information

(includes data for the two calendar years prior to reporting)

Annual salary and wages reported for graduates employed in the field.

Calendar	Graduates	Graduates	\$15,001	\$20,001	\$25,001	\$30,001	\$35,001	No Salary
Year	Available for	Employed	-	-	-	-	-	Information
rear	Employment	in Field	\$20,000	\$25,000	\$30,000	\$35 <i>,</i> 000	\$40,000	Reported
2020	*	*	*	*	*	*	*	*
2019	*	*	*	*	*	*	*	*

A list of sources used to substantiate salary disclosures is available from the school. You can obtain this information from the Career Services Department.

Student's Initials: _____ Date: _____ Initial only after you have had sufficient time to read and understand the information.

Published:	December	1,	2021
------------	----------	----	------

www.cbd.edu

Page 4 of 9

CBDCollege

Tel (213) 427-2200 Fax (213) 427-9278

Cost of Educational Program

Total charges for the program for students completing on-time in 2020: * Total charges may be higher for students that do not complete on-time.

Total charges for the program for students completing on-time in 2019: * Total charges may be higher for students that do not complete on-time

> Student's Initials: _____ Date: _____ Initial only after you have had sufficient time to read and understand the information.

Federal Student Loan Debt

Calendar	Most recent	The percentage	The percentage	The average
Year	three year	of enrolled	of graduates in	amount of
	cohort default	students in	2019/20 who took	federal student
	rate, as reported	2019/20	out federal	loan debt of
	by the United	receiving	student loans to	2019/20
	State	federal student	pay for this	graduates who
	Department of	loans, in the	program.	took out federal
	Education. ¹	program.		student loans at
				this institution.
2020	4.5	*	*	*
2019	1.3	*	*	*

¹The percentage of students who defaulted on their federal student loans is called the Cohort Default Rate (CDR). It shows the percentage of this school's students who were more than 270 days (9 months) behind on their federal student loans within three years of when the first payment was due. This is the most recent CDR reported by the U.S. Department of Education.

Student's Initials: _____ Date: _____ Initial only after you have had sufficient time to read and understand the information.

Published: December 1, 2021

www.cbd.edu

Page 5 of 9



This fact sheet is filed with the Bureau for Private Postsecondary Education. Regardless of any information you may have relating to completion rates, placement rates, starting salaries, or license exam passage rates, this fact sheet contains the information as calculated pursuant to state law.

Any questions a student may have regarding this fact sheet that have not been satisfactorily answered by the institution may be directed to the Bureau for Private Postsecondary Education at 1747 N. Market Blvd., Suite 225, Sacramento, CA 95834, www.bppe.ca.gov, toll-free telephone number (888) 370-7589 or by fax (916) 263-1897.

Student Name - Print

Student Signature

School Official

Date

Date

Published: December 1, 2021

www.cbd.edu

Page 6 of 9



* = This program is new. Therefore, the number of students who graduate, the number of students who are placed, or the starting salary you can earn after finishing the educational program are unknown at this time. Information regarding general salary and placement statistics may be available from government sources or from the institution, but is not equivalent to actual performance data. This program began on 10/5/2020. As of 10/5/2023, two full years of data for this program will be available.

Definitions

- "Number of Students Who Began the Program" means the number of students who began a program who were scheduled to complete the program within 100% of the published program length within the reporting calendar year and excludes all students who cancelled during the cancellation period.
- "Students Available for Graduation" is the number of students who began the program minus the number of students who have died, been incarcerated, or been called to active military duty.
- "Number of On-time Graduates" is the number of students who completed the program within 100% of the published program length within the reporting calendar year.
- "On-time Completion Rate" is the number of on-time graduates divided by the number of students available for graduation.
- "150% Graduates" is the number of students who completed the program within 150% of the program length (includes on-time graduates).
- "150% Completion Rate" is the number of students who completed the program in the reported calendar year within 150% of the published program length, including on-time graduates, divided by the number of students available for graduation.
- "Graduates Available for Employment" means the number of graduates minus the number of graduates unavailable for employment.
- "Graduates Unavailable for Employment" means the graduates who, after graduation, die, become incarcerated, are called to active military duty, are international students that leave the United States or do not have a visa allowing employment in the United States, or are continuing their education in an accredited or bureau-approved postsecondary institution.
- "Graduates Employed in the Field" means graduates who beginning within six months after a student completes the applicable educational program are gainfully employed, whose employment has been reported, and for whom the institution has documented verification of employment. For occupations for which the state requires passing an examination, the six months period begins after

Published: December 1, 2021



the announcement of the examination results for the first examination available after a student completes an applicable educational program.

- "Placement Rate Employed in the Field" is calculated by dividing the number of graduates gainfully employed in the field by the number of graduates available for employment.
- "Number of Graduates Taking Exam" is the number of graduates who took the first available exam in the reported calendar year.
- "First Available Exam Date" is the date for the first available exam after a student completed a program.
- "Passage Rate" is calculated by dividing the number of graduates who passed the exam by the number of graduates who took the reported licensing exam.
- "Number Who Passed First Available Exam" is the number of graduates who took and passed the first available licensing exam after completing the program.
- "Salary" is as reported by graduate or graduate's employer.
- "No Salary Information Reported" is the number of graduates for whom, after making reasonable attempts, the school was not able to obtain salary information.

CBDCollege

STUDENT'S RIGHT TO CANCEL

You have the right to cancel your program of instruction, without any penalty or obligations, through attendance at the first session or the seventh (7) calendar day after enrollment, whichever is later. After the end of the cancellation period, you also have the right to stop school at any time; and you have the right to receive a pro rata refund if you have completed 60 percent or less of the hours scheduled in the current payment period in your program through the last day of attendance.

Cancellation of this agreement can occur up to: _

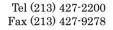
Date

- 1) Cancellation may occur when the student provides a written notice of cancellation at the following address: CBD College, 3699 Wilshire Blvd., Fourth Floor, Los Angeles, CA 90010. This can be done by mail or by hand delivery.
- 2) The written notice of cancellation, if sent by mail, is effective when deposited in the mail properly addressed with proper postage.
- 3) The written notice of cancellation need not take any particular form and, however expressed, it is effective if it shows that the student no longer wishes to be bound by the Enrollment Agreement.
- 4) If the Enrollment Agreement is cancelled the school will refund the student any money he/she paid, less a registration or administration fee not to exceed \$75.00, and less any deduction for equipment not returned in good condition, within 45 days after the notice of cancellation is received.
- 5) Cancellations due to denial of an applicant: If an applicant is denied enrollment by the institution, or if a prospective international student has his/her visa application denied, a full refund of all tuition and fees paid will be made to the applicant.
- 6) Cancellations due to program cancellation: If the institution cancels a program subsequent to a student's enrollment, the institution will refund all monies paid by the student.
- 7) Cancellation Prior to the Start of Class or No Show: If an applicant accepted by the institution cancels prior to the start of scheduled classes or never attends class (no-show), the institution will refund all monies paid, less a registration or administration fee not to exceed \$75.00.
- 8) Cancellation after the start of class: The policy for students who cancel after the start of the class are stated in the foregoing No. 1 of this section.

Published: December 1, 2021

www.cbd.edu

Page 9 of 9





SCHOOL PERFORMANCE FACT SHEET CALENDAR YEARS 2019 & 2020

AAS in Magnetic Resonance Imaging - 1816 hours, 64 weeks

<u>On-Time Completion Rates (Graduation Rates)</u> <u>Includes data for the two calendar years prior to reporting</u>

Calendar Year	Number of Students Who Began the Program	Students Available for Graduation	Number of On-Time Graduates	On-time Completion Rate
2020	72	72	22	31%
2019	18	18	17	94%

Student's Initials: _____ Date: _____

Initial only after you have had sufficient time to read and understand the information.

Students Completing Within 150% of the Published Program Length

Calendar Year	Number of Students Who Began the Program	ho Began the Available for		150% Completion Rate	
2020	72	72	61	85%	
2019	18	18	17	94%	
2018	*	*	*	*	
2017	*	*	*	*	

Student's Initials:	Date:
---------------------	-------

Initial only after you have had sufficient time to read and understand the information.

Published: December 1, 2021

www.cbd.edu

Page 1 of 9



Job Placement Rates

Includes data for the two calendar years prior to reporting

Calendar Year	Number of Students Who Began Program	Number of Graduates	Graduates Available for Employment	Graduates Employed in the Field	Placement Rate % Employed in the Field
2020	72	61	61	24	39%
2019	18	17	17	9	53%

You may obtain from the institution a list of the employment positions determined to be in the field for which a student received education and training. You can obtain this information from Career Services Department.

Gainfully Employed Categories

Includes data for the two calendar years prior to reporting

		Graduates Employed in the Field at Least 30 Hours Per Week		
2020	3	21	24	
2019	3	6	9	

Part-Time vs. Full-Time Employment

Single Position vs. Concurrent Aggregated Position

Calendar Year		Graduates Employed in the Field in Concurrent Aggregated Positions		
2020	24	0	24	
2019	9	0	9	

Published: December 1, 2021

www.cbd.edu



Self-Employed / Freelance Positions

Calendar Year	Graduates Employed who are Self- Employed or Working Freelance	Total Graduates Employed in the Field
2020	0	24
2019	0	9

Institutional Employment

Calendar Year	Graduates Employed in the Field who are Employed by the Institution, an Employer Owned by the Institution, or an Employer who Shares Ownership with the Institution.	Total Graduates Employed in the Field
2020	0	24
2019	0	9

Student's Initials: _____ Date: _____ Initial only after you have had sufficient time to read and understand the information.

Published: December 1, 2021

www.cbd.edu

Page 3 of 9



License Examination Passage Rates - Not Applicable (includes data for the two calendar years prior to reporting)

It is not currently mandatory in state of California that graduates take any licensing or credentialing examination upon successful program completion.

Calendar Year	Number of Graduates in Calendar Year	Number of Graduates Taking Exam	Number Who Passed First Available Exam	Number Who Failed First Available Exam	Passage Rate
2020	N/A	N/A	N/A	N/A	N/A
2019	N/A	N/A	N/A	N/A	N/A

Student's Initials: Date:

Initial only after you have had sufficient time to read and understand the information.

Salary and Wage Information

(includes data for the two calendar years prior to reporting)

Annual salary and wages reported for graduates employed in the field.

Year	Graduates Available for Employment	Employed	-	-	-	-	-	-	-
2020	61	24	0	2	0	0	1	1	7
2019	17	9	0	1	0	0	0	0	0

Calendar	\$50,001	\$55,001	\$60,001	\$65,001	\$70,001	\$75,001	\$80,001		No Salary
Year	-	-	-	-	-	-	-		Information
	\$55,000	\$60,000	\$65,000	\$70,000	\$75,000	\$80,000	\$85,000	\$90,000	Reported
2020	0	3	0	0	0	0	0	0	10
2019	0	0	0	0	0	0	0	0	8

A list of sources used to substantiate salary disclosures is available from the school. You can obtain this information from the Career Services Department.

Student's Initials: _____ Date: ____

Initial only after you have had sufficient time to read and understand the information.

Published: December 1, 2021

www.cbd.edu



Cost of Educational Program

Total charges for the program for students completing on-time in 2020: \$32,117.00. Total charges may be higher for students that do not completed on-time.

Total charges for the program for students completing on-time in 2019: \$31,329.00. Total charges may be higher for students that do not completed on-time

> Student's Initials: _____ Date: _____ Initial only after you have had sufficient time to read and understand the information.

Federal Student Loan Debt

Calendar	Most recent	The percentage	The percentage	The average
Year	three year	of enrolled	of graduates in	amount of
	cohort default	students in	2019/20 who took	federal student
	rate, as reported	2019/20	out federal	loan debt of
	by the United	receiving	student loans to	2019/20
	State	federal student	pay for this	graduates who
	Department of	loans, in the	program.	took out federal
	Education. ¹	program.		student loans at
				this institution.
2020	4.5	89%	93%	\$19,709.00
2019	1.3	94%	88%	\$18,926.00

¹The percentage of students who defaulted on their federal student loans is called the Cohort Default Rate (CDR). It shows the percentage of this school's students who were more than 270 days (9 months) behind on their federal student loans within three years of when the first payment was due. This is the most recent CDR reported by the U.S. Department of Education.

Student's Initials: _____ Date: _____ Initial only after you have had sufficient time to read and understand the information.

Published: December 1, 2021

www.cbd.edu

Page 5 of 9



This fact sheet is filed with the Bureau for Private Postsecondary Education. Regardless of any information you may have relating to completion rates, placement rates, starting salaries, or license exam passage rates, this fact sheet contains the information as calculated pursuant to state law.

Any questions a student may have regarding this fact sheet that have not been satisfactorily answered by the institution may be directed to the Bureau for Private Postsecondary Education at 1747 N. Market Blvd., Suite 225, Sacramento, CA 95834, www.bppe.ca.gov, toll-free telephone number (888) 370-7589 or by fax (916) 263-1897.

Student Name - Print

Student Signature

School Official

Date

Date

Published: December 1, 2021

www.cbd.edu

Page 6 of 9



Definitions

- "Number of Students Who Began the Program" means the number of students who began a program who were scheduled to complete the program within 100% of the published program length within the reporting calendar year and excludes all students who cancelled during the cancellation period.
- "Students Available for Graduation" is the number of students who began the program minus the number of students who have died, been incarcerated, or been called to active military duty.
- "Number of On-time Graduates" is the number of students who completed the program within 100% of the published program length within the reporting calendar year.
- "On-time Completion Rate" is the number of on-time graduates divided by the number of students available for graduation.
- "150% Graduates" is the number of students who completed the program within 150% of the program length (includes on-time graduates).
- "150% Completion Rate" is the number of students who completed the program in the reported calendar year within 150% of the published program length, including on-time graduates, divided by the number of students available for graduation.
- "Graduates Available for Employment" means the number of graduates minus the number of graduates unavailable for employment.
- "Graduates Unavailable for Employment" means the graduates who, after graduation, die, become incarcerated, are called to active military duty, are international students that leave the United States or do not have a visa allowing employment in the United States, or are continuing their education in an accredited or bureau-approved postsecondary institution.
- "Graduates Employed in the Field" means graduates who beginning within six months after a student completes the applicable educational program are gainfully employed, whose employment has been reported, and for whom the institution has documented verification of employment. For occupations for which the state requires passing an examination, the six months period begins after the announcement of the examination results for the first examination available after a student completes an applicable educational program.
- "Placement Rate Employed in the Field" is calculated by dividing the number of graduates gainfully employed in the field by the number of graduates available for employment.
- "Number of Graduates Taking Exam" is the number of graduates who took the first available exam in the reported calendar year.
- "First Available Exam Date" is the date for the first available exam after a student completed a program.

Published: December 1, 2021

www.cbd.edu

Page 7 of 9



- "Passage Rate" is calculated by dividing the number of graduates who passed the exam by the number of graduates who took the reported licensing exam.
- "Number Who Passed First Available Exam" is the number of graduates who took and passed the first available licensing exam after completing the program.
- "Salary" is as reported by graduate or graduate's employer.
- "No Salary Information Reported" is the number of graduates for whom, after making reasonable attempts, the school was not able to obtain salary information.

Published: December 1, 2021

www.cbd.edu

Page 8 of 9

CBDCollege

STUDENT'S RIGHT TO CANCEL

You have the right to cancel your program of instruction, without any penalty or obligations, through attendance at the first session or the seventh (7) calendar day after enrollment, whichever is later. After the end of the cancellation period, you also have the right to stop school at any time; and you have the right to receive a pro rata refund if you have completed 60 percent or less of the hours scheduled in the current payment period in your program through the last day of attendance.

Cancellation of this agreement can occur up to: _

Date

- 1) Cancellation may occur when the student provides a written notice of cancellation at the following address: CBD College, 3699 Wilshire Blvd., Fourth Floor, Los Angeles, CA 90010. This can be done by mail or by hand delivery.
- 2) The written notice of cancellation, if sent by mail, is effective when deposited in the mail properly addressed with proper postage.
- 3) The written notice of cancellation need not take any particular form and, however expressed, it is effective if it shows that the student no longer wishes to be bound by the Enrollment Agreement.
- 4) If the Enrollment Agreement is cancelled the school will refund the student any money he/she paid, less a registration or administration fee not to exceed \$75.00, and less any deduction for equipment not returned in good condition, within 45 days after the notice of cancellation is received.
- 5) Cancellations due to denial of an applicant: If an applicant is denied enrollment by the institution, or if a prospective international student has his/her visa application denied, a full refund of all tuition and fees paid will be made to the applicant.
- 6) Cancellations due to program cancellation: If the institution cancels a program subsequent to a student's enrollment, the institution will refund all monies paid by the student.
- 7) Cancellation Prior to the Start of Class or No Show: If an applicant accepted by the institution cancels prior to the start of scheduled classes or never attends class (no-show), the institution will refund all monies paid, less a registration or administration fee not to exceed \$75.00.
- 8) Cancellation after the start of class: The policy for students who cancel after the start of the class are stated in the foregoing No. 1 of this section.

Published: December 1, 2021

www.cbd.edu

Page 9 of 9



SCHOOL PERFORMANCE FACT SHEET CALENDAR YEARS 2019 & 2020

AAS in Occupational Therapy Assistant - 1874 hours, 82 weeks

<u>On-Time Completion Rates (Graduation Rates)</u> <u>Includes data for the two calendar years prior to reporting</u>

Calendar	Number of Students	Students	Number of	On-time	
Year	Who Began the	Available for	On-Time	Completion	
Ieal	Program	Graduation	Graduates	Rate	
2020	49	49	4	8%	
2019	45	45	26	58%	

Student's Initials: _____ Date: _____

Initial only after you have had sufficient time to read and understand the information.

Students Completing Within 150% of the Published Program Length

Calendar Year	Number of Students Who Began the Program	Students Available for Graduation	150% Graduates	150% Completion Rate
2020	49	49	49	100%
2019	45	45	45	100%
2018	53	53	51	96%
2017	58	58	51	88%

Student's Initials: _____ Date: _____

Initial only after you have had sufficient time to read and understand the information.

Published: December 1, 2021

www.cbd.edu

Page 1 of 9



Job Placement Rates *Includes data for the two calendar years prior to reporting*

Placement Number Number of Graduates Graduates Calendar of Rate % **Students Who** Employed Available for **Employed** in Year Graduate **Began Program** Employment in the Field the Field S 2020 49 49 49 14 29% 2019 45 45 47% 45 21

You may obtain from the institution a list of the employment positions determined to be in the field for which a student received education and training. You can obtain this information from Career Services Department.

Gainfully Employed Categories

Includes data for the two calendar years prior to reporting

Calendar Year	Graduate Employed in the Field 20-29 Hours Per Week	Graduates Employed in the Field at Least 30 Hours Per Week	Total Graduates Employed in the Field							
2020	8	6	14							
2019	9	12	21							

Part-Time vs. Full-Time Employment

Single Position vs. Concurrent Aggregated Position

Calendar Year	Graduates Employed in the Field in a Single Position	Graduates Employed in the Field in Concurrent Aggregated Positions	Total Graduates Employed in the Field
2020	14	0	14
2019	21	0	21

Published: December 1, 2021

www.cbd.edu

Page 2 of 9



Self-Employed / Freelance Positions

Calendar Year	Graduates Employed who are Self- Employed or Working Freelance	Total Graduates Employed in the Field
2020	0	14
2019	0	21

Institutional Employment

Calendar Year	Graduates Employed in the Field who are Employed by the Institution, an Employer Owned by the Institution, or an Employer who Shares Ownership with the Institution.	Total Graduates Employed in the Field
2020	0	14
2019	0	21

Student's Initials: _____ Date: _____ Initial only after you have had sufficient time to read and understand the information.

Published: December 1, 2021

www.cbd.edu



<u>License Examination Passage Rates – Not Applicable</u> (*includes data for the two calendar years prior to reporting*)

It is not currently mandatory in state of California that graduates take any licensing or credentialing examination upon successful program completion.

Calendar Year	Number of Graduates in Calendar Year	Number of Graduates Taking Exam	Number Who Passed First Available Exam	Number Who Failed First Available Exam	Passage Rate
2020	49	39	38	1	97%
2019	45	44	43	1	98%

Student's Initials: _____ Date: _____

Initial only after you have had sufficient time to read and understand the information.

Salary and Wage Information

(includes data for the two calendar years prior to reporting)

Annual salary and wages reported for graduates employed in the field.

Calondar	Graduates	Graduates	\$20,000	\$25,001	\$30,001	\$35,001	\$40,001	\$45,001
Year	Available for	Employed	-	-	-	-	-	-
Ieal	Employment	in Field	\$25,000	\$30,000	\$35,000	\$40,000	\$45,000	\$50,000
2020	49	14	1	2	0	1	1	0
2019	45	21	1	0	0	2	1	0

Calendar Year	-	\$55,001 - \$60,000	-	-	-	-	-	\$100.000	No Salary Information Reported
2020	0	1	0	1	0	0	0	0	7
2019	0	1	4	2	1	0	0	0	9

A list of sources used to substantiate salary disclosures is available from the school. You can obtain this information from the Career Services Department.

Student's Initials: _____ Date: ____

Initial only after you have had sufficient time to read and understand the information.

Published: December 1, 2021

www.cbd.edu

Page 4 of 9

CBDCollege

Tel (213) 427-2200 Fax (213) 427-9278

Cost of Educational Program

Total charges for the program for students completing on-time in 2020: \$49,994.00. Total charges may be higher for students that do not complete on-time.

Total charges for the program for students completing on-time in 2019: \$49,994.00. Total charges may be higher for students that do not complete on-time

Student's Initials: _____ Date: _____ Initial only after you have had sufficient time to read and understand the information.

Federal Student Loan Debt

Calendar	Most recent	The percentage	The percentage	The average
Year	three year	of enrolled	of graduates in	amount of
	cohort default	students in	2019/20 who	federal student
	rate, as reported	2019/20	took out	loan debt of
	by the United	receiving	federal student	2019/20
	State	federal student	loans to pay for	graduates who
	Department of	loans, in the	this program.	took out federal
	Education. ¹	program.		student loans at
				this institution.
2020	4.5	85%	94%	\$36,791.00
2019	1.3	94%	92%	\$19,528.00

¹The percentage of students who defaulted on their federal student loans is called the Cohort Default Rate (CDR). It shows the percentage of this school's students who were more than 270 days (9 months) behind on their federal student loans within three years of when the first payment was due. This is the most recent CDR reported by the U.S. Department of Education.

Student's Initials: _____ Date: _____ Initial only after you have had sufficient time to read and understand the information.

Published: December 1, 2021

www.cbd.edu

Page 5 of 9



This fact sheet is filed with the Bureau for Private Postsecondary Education. Regardless of any information you may have relating to completion rates, placement rates, starting salaries, or license exam passage rates, this fact sheet contains the information as calculated pursuant to state law.

Any questions a student may have regarding this fact sheet that have not been satisfactorily answered by the institution may be directed to the Bureau for Private Postsecondary Education at 1747 N. Market Blvd., Suite 225, Sacramento, CA 95834, www.bppe.ca.gov, toll-free telephone number (888) 370-7589 or by fax (916) 263-1897.

Student Name - Print

Student Signature

School Official

Date

Date

Published: December 1, 2021

www.cbd.edu

Page 6 of 9



Definitions

- "Number of Students Who Began the Program" means the number of students who began a program who were scheduled to complete the program within 100% of the published program length within the reporting calendar year and excludes all students who cancelled during the cancellation period.
- "Students Available for Graduation" is the number of students who began the program minus the number of students who have died, been incarcerated, or been called to active military duty.
- "Number of On-time Graduates" is the number of students who completed the program within 100% of the published program length within the reporting calendar year.
- "On-time Completion Rate" is the number of on-time graduates divided by the number of students available for graduation.
- "150% Graduates" is the number of students who completed the program within 150% of the program length (includes on-time graduates).
- "150% Completion Rate" is the number of students who completed the program in the reported calendar year within 150% of the published program length, including on-time graduates, divided by the number of students available for graduation.
- "Graduates Available for Employment" means the number of graduates minus the number of graduates unavailable for employment.
- "Graduates Unavailable for Employment" means the graduates who, after graduation, die, become incarcerated, are called to active military duty, are international students that leave the United States or do not have a visa allowing employment in the United States, or are continuing their education in an accredited or bureau-approved postsecondary institution.
- "Graduates Employed in the Field" means graduates who beginning within six months after a student completes the applicable educational program are gainfully employed, whose employment has been reported, and for whom the institution has documented verification of employment. For occupations for which the state requires passing an examination, the six months period begins after the announcement of the examination results for the first examination available after a student completes an applicable educational program.
- "Placement Rate Employed in the Field" is calculated by dividing the number of graduates gainfully employed in the field by the number of graduates available for employment.
- "Number of Graduates Taking Exam" is the number of graduates who took the first available exam in the reported calendar year.
- "First Available Exam Date" is the date for the first available exam after a student completed a program.

Published: December 1, 2021

www.cbd.edu

Page 7 of 9



- "Passage Rate" is calculated by dividing the number of graduates who passed the exam by the number of graduates who took the reported licensing exam.
- "Number Who Passed First Available Exam" is the number of graduates who took and passed the first available licensing exam after completing the program.
- "Salary" is as reported by graduate or graduate's employer.
- "No Salary Information Reported" is the number of graduates for whom, after making reasonable attempts, the school was not able to obtain salary information.

Published: December 1, 2021

www.cbd.edu



STUDENT'S RIGHT TO CANCEL

You have the right to cancel your program of instruction, without any penalty or obligations, through attendance at the first session or the seventh (7) calendar day after enrollment, whichever is later. After the end of the cancellation period, you also have the right to stop school at any time; and you have the right to receive a pro rata refund if you have completed 60 percent or less of the hours scheduled in the current payment period in your program through the last day of attendance.

Cancellation of this agreement can occur up to: _

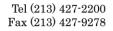
Date

- 1) Cancellation may occur when the student provides a written notice of cancellation at the following address: CBD College, 3699 Wilshire Blvd., Fourth Floor, Los Angeles, CA 90010. This can be done by mail or by hand delivery.
- 2) The written notice of cancellation, if sent by mail, is effective when deposited in the mail properly addressed with proper postage.
- 3) The written notice of cancellation need not take any particular form and, however expressed, it is effective if it shows that the student no longer wishes to be bound by the Enrollment Agreement.
- 4) If the Enrollment Agreement is cancelled the school will refund the student any money he/she paid, less a registration or administration fee not to exceed \$75.00, and less any deduction for equipment not returned in good condition, within 45 days after the notice of cancellation is received.
- 5) Cancellations due to denial of an applicant: If an applicant is denied enrollment by the institution, or if a prospective international student has his/her visa application denied, a full refund of all tuition and fees paid will be made to the applicant.
- 6) Cancellations due to program cancellation: If the institution cancels a program subsequent to a student's enrollment, the institution will refund all monies paid by the student.
- 7) Cancellation Prior to the Start of Class or No Show: If an applicant accepted by the institution cancels prior to the start of scheduled classes or never attends class (no-show), the institution will refund all monies paid, less a registration or administration fee not to exceed \$75.00.
- 8) Cancellation after the start of class: The policy for students who cancel after the start of the class are stated in the foregoing No. 1 of this section.

Published: December 1, 2021

www.cbd.edu

Page 9 of 9





SCHOOL PERFORMANCE FACT SHEET CALENDAR YEARS 2019 & 2020

AAS in Physical Therapist Assistant - 1820 hours, 81 weeks

<u>On-Time Completion Rates (Graduation Rates)</u> <u>Includes data for the two calendar years prior to reporting</u>

Calendar Year	Number of Students Who Began the Program	Students Available for Graduation	Number of On-Time Graduates	On-time Completion Rate
2020	48	48	7	15%
2019	23	23	17	74%

Student's Initials: _____ Date: _____

Initial only after you have had sufficient time to read and understand the information.

Students Completing Within 150% of the Published Program Length

Calendar Year	Number of Students Who Began the Program	Students Available for Graduation	150% Graduates	150% Completion Rate
2020	48	48	47	98%
2019	23	23	19	83%
2018	47	47	45	96%
2017	58	58	39	67%

Student's Initials:	Date:
---------------------	-------

Initial only after you have had sufficient time to read and understand the information.

Published: December 1, 2021

www.cbd.edu

Page 1 of 9



Job Placement Rates

Includes data for the two calendar years prior to reporting

Calendar Year	Number of Students Who Began Program	Number of Graduates	Graduates Available for Employment	Graduates Employed in the Field	Placement Rate % Employed in the Field
2020	48	47	47	22	47%
2019	23	19	19	9	47%

You may obtain from the institution a list of the employment positions determined to be in the field for which a student received education and training. You can obtain this information from Career Services Department.

Gainfully Employed Categories

Includes data for the two calendar years prior to reporting

Calendar Year	Graduate Employed in the Field 20-29 Hours Per Week	Graduates Employed in the Field at Least 30 Hours Per Week	Total Graduates Employed in the Field
2020	7	15	22
2019	3	6	9

Part-Time vs. Full-Time Employment

Single Position vs. Concurrent Aggregated Position

Calendar Year		Graduates Employed in the Field in Concurrent Aggregated Positions	
2020	22	0	22
2019	9	0	9

Published: December 1, 2021

www.cbd.edu



Self-Employed / Freelance Positions

Calendar Year	Graduates Employed who are Self- Employed or Working Freelance	Total Graduates Employed in the Field
2020	0	22
2019	0	9

Institutional Employment

Calendar Year	Graduates Employed in the Field who are Employed by the Institution, an Employer Owned by the Institution, or an Employer who Shares Ownership with the Institution.	Total Graduates Employed in the Field
2020	0	22
2019	0	9

Student's Initials: _____ Date: _____ Initial only after you have had sufficient time to read and understand the information.

Published: December 1, 2021

www.cbd.edu

Page 3 of 9



License Examination Passage Rates - Not Applicable (includes data for the two calendar years prior to reporting)

It is not currently mandatory in state of California that graduates take any licensing or credentialing examination upon successful program completion.

Calendar Year	Number of Graduates in Calendar Year	Number of Graduates Taking Exam	Number Who Passed First Available Exam	Number Who Failed First Available Exam	Passage Rate
2020	47	45	42	3	93%
2019	19	19	17	2	89%

Student's Initials: Date:

Initial only after you have had sufficient time to read and understand the information.

Salary and Wage Information

(includes data for the two calendar years prior to reporting)

Annual salary and wages reported for graduates employed in the field.

Calendar	Graduates	Graduates	\$20,001	\$30,001	\$35,001	\$40,001	\$45,001
	Available for	Employed	-	-	-	-	-
Year	Employment	in Field	\$25,000	\$35,000	\$40,000	\$45,000	\$50,000
2020	47	22	1	0	0	1	1
2019	19	9	0	0	1	0	0

Calenda	\$50,001	\$55,001	\$60,001	\$65,001	\$70,001	\$75,001	No Salary
	-	-	-	-	-	-	Information
r Year	\$55,000	\$60,000	\$65,000	\$70,000	\$75,000	\$80,000	Reported
2020	2	1	2	1	1	0	12
2019	0	0	2	0	1	0	5

A list of sources used to substantiate salary disclosures is available from the school. You can obtain this information from the Career Services Department.

Student's Initials: _____ Date: ___

Initial only after you have had sufficient time to read and understand the information.

Published: December 1, 2021



Cost of Educational Program

Total charges for the program for students completing on-time in 2020: \$49,995.00. Total charges may be higher for students that do not complete on-time.

Total charges for the program for students completing on-time in 2019: \$49,995.00. Total charges may be higher for students that do not complete on-time

> Student's Initials: _____ Date: _____ Initial only after you have had sufficient time to read and understand the information.

Federal Student Loan Debt

Calendar	Most recent	The percentage	The percentage	The average
Year	three year	of enrolled	of graduates in	amount of
	cohort default	students in	2019/20 who took	federal student
	rate, as reported	2019/20	out federal	loan debt of
	by the United	receiving	student loans to	2019/20
	State	federal student	pay for this	graduates who
	Department of	loans, in the	program.	took out federal
	Education. ¹	program.		student loans at
				this institution.
2020	4.5	83%	95%	\$37,763.00
2019	1.3	85%	82%	\$19,336.00

¹The percentage of students who defaulted on their federal student loans is called the Cohort Default Rate (CDR). It shows the percentage of this school's students who were more than 270 days (9 months) behind on their federal student loans within three years of when the first payment was due. This is the most recent CDR reported by the U.S. Department of Education.

Student's Initials: _____ Date: _____ Initial only after you have had sufficient time to read and understand the information.

Published: December 1, 2021

www.cbd.edu

Page 5 of 9



This fact sheet is filed with the Bureau for Private Postsecondary Education. Regardless of any information you may have relating to completion rates, placement rates, starting salaries, or license exam passage rates, this fact sheet contains the information as calculated pursuant to state law.

Any questions a student may have regarding this fact sheet that have not been satisfactorily answered by the institution may be directed to the Bureau for Private Postsecondary Education at 1747 N. Market Blvd., Suite 225, Sacramento, CA 95834, www.bppe.ca.gov, toll-free telephone number (888) 370-7589 or by fax (916) 263-1897.

Student Name - Print

Student Signature

School Official

Date

Date

Published: December 1, 2021

www.cbd.edu

Page 6 of 9



Definitions

- "Number of Students Who Began the Program" means the number of students who began a program who were scheduled to complete the program within 100% of the published program length within the reporting calendar year and excludes all students who cancelled during the cancellation period.
- "Students Available for Graduation" is the number of students who began the program minus the number of students who have died, been incarcerated, or been called to active military duty.
- "Number of On-time Graduates" is the number of students who completed the program within 100% of the published program length within the reporting calendar year.
- "On-time Completion Rate" is the number of on-time graduates divided by the number of students available for graduation.
- "150% Graduates" is the number of students who completed the program within 150% of the program length (includes on-time graduates).
- "150% Completion Rate" is the number of students who completed the program in the reported calendar year within 150% of the published program length, including on-time graduates, divided by the number of students available for graduation.
- "Graduates Available for Employment" means the number of graduates minus the number of graduates unavailable for employment.
- "Graduates Unavailable for Employment" means the graduates who, after graduation, die, become incarcerated, are called to active military duty, are international students that leave the United States or do not have a visa allowing employment in the United States, or are continuing their education in an accredited or bureau-approved postsecondary institution.
- "Graduates Employed in the Field" means graduates who beginning within six months after a student completes the applicable educational program are gainfully employed, whose employment has been reported, and for whom the institution has documented verification of employment. For occupations for which the state requires passing an examination, the six months period begins after the announcement of the examination results for the first examination available after a student completes an applicable educational program.
- "Placement Rate Employed in the Field" is calculated by dividing the number of graduates gainfully employed in the field by the number of graduates available for employment.
- "Number of Graduates Taking Exam" is the number of graduates who took the first available exam in the reported calendar year.
- "First Available Exam Date" is the date for the first available exam after a student completed a program.

Published: December 1, 2021

www.cbd.edu

Page 7 of 9



- "Passage Rate" is calculated by dividing the number of graduates who passed the exam by the number of graduates who took the reported licensing exam.
- "Number Who Passed First Available Exam" is the number of graduates who took and passed the first available licensing exam after completing the program.
- "Salary" is as reported by graduate or graduate's employer.
- "No Salary Information Reported" is the number of graduates for whom, after making reasonable attempts, the school was not able to obtain salary information.

Published: December 1, 2021

www.cbd.edu

Page 8 of 9

CBDCollege

STUDENT'S RIGHT TO CANCEL

You have the right to cancel your program of instruction, without any penalty or obligations, through attendance at the first session or the seventh (7) calendar day after enrollment, whichever is later. After the end of the cancellation period, you also have the right to stop school at any time; and you have the right to receive a pro rata refund if you have completed 60 percent or less of the hours scheduled in the current payment period in your program through the last day of attendance.

Cancellation of this agreement can occur up to: _


Date

- 1) Cancellation may occur when the student provides a written notice of cancellation at the following address: CBD College, 3699 Wilshire Blvd., Fourth Floor, Los Angeles, CA 90010. This can be done by mail or by hand delivery.
- 2) The written notice of cancellation, if sent by mail, is effective when deposited in the mail properly addressed with proper postage.
- 3) The written notice of cancellation need not take any particular form and, however expressed, it is effective if it shows that the student no longer wishes to be bound by the Enrollment Agreement.
- 4) If the Enrollment Agreement is cancelled the school will refund the student any money he/she paid, less a registration or administration fee not to exceed \$75.00, and less any deduction for equipment not returned in good condition, within 45 days after the notice of cancellation is received.
- 5) Cancellations due to denial of an applicant: If an applicant is denied enrollment by the institution, or if a prospective international student has his/her visa application denied, a full refund of all tuition and fees paid will be made to the applicant.
- 6) Cancellations due to program cancellation: If the institution cancels a program subsequent to a student's enrollment, the institution will refund all monies paid by the student.
- 7) Cancellation Prior to the Start of Class or No Show: If an applicant accepted by the institution cancels prior to the start of scheduled classes or never attends class (no-show), the institution will refund all monies paid, less a registration or administration fee not to exceed \$75.00.
- 8) Cancellation after the start of class: The policy for students who cancel after the start of the class are stated in the foregoing No. 1 of this section.

Published: December 1, 2021

www.cbd.edu

Page 9 of 9





SCHOOL PERFORMANCE FACT SHEET **CALENDAR YEARS 2019 & 2020**

AAS in Surgical Technology - 91 Quarter Credits, 77 weeks

On-Time Completion Rates (Graduation Rates) Includes data for the two calendar years prior to reporting

Calendar	Number of Students	Students	Number of	On-time
Year	Who Began the Program	Available for Graduation	On-Time Graduates	Completion Rate
2020	*	*	*	*
2019	*	*	*	*

Student's Initials: _____ Date: ____

Initial only after you have had sufficient time to read and understand the information.

Students Completing Within 150% of the Published Program Length

Calendar Year	Number of Students Who Began the Program	Students Available for Graduation	150% Graduates	150% Completion Rate
2020	*	*	*	*
2019	*	*	*	*
2018	*	*	*	*
2017	*	*	*	*

Student's Initials: Date:

Initial only after you have had sufficient time to read and understand the information.

Published: December 1, 2021 www.cbd.edu Page 1 of 9 Surgical Technology | Pharmacy Technician | AAS in Diagnostic Medical Sonography Medical Assistant | AAS in Physical Therapist Assistant | AAS in Occupational Therapy Assistant

Dental Assistant | AAS in Magnetic Resonance Imaging | Magnetic Resonance Imaging

BS in Health Science | AS in Health Information Technology



Job Placement Rates

Includes data for the two calendar years prior to reporting

Calendar Year	Number of Students Who Began Program	Number of Graduates	Azzailable for	Graduates Employed in the Field	Placement Rate % Employed in the Field
2020	*	*	*	*	*
2019	*	*	*	*	*

You may obtain from the institution a list of the employment positions determined to be in the field for which a student received education and training. You can obtain this information from Career Services Department.

Gainfully Employed Categories

Includes data for the two calendar years prior to reporting

Calendar Year	Graduate Employed in the Field 20-29 Hours Per Week	Graduates Employed in the Field at Least 30 Hours Per Week	Total Graduates Employed in the Field
2020	*	*	*
2019	*	*	*

Part-Time vs. Full-Time Employment

Single Position vs. Concurrent Aggregated Position

Calendar Year		Graduates Employed in the Field in Concurrent Aggregated Positions	
2020	*	*	*
2019	*	*	*

Published: December 1, 2021



Self-Employed / Freelance Positions

Calendar Year	Graduates Employed who are Self- Employed or Working Freelance	Total Graduates Employed in the Field
2020	*	*
2019	*	*

Institutional Employment

Calendar Year	Graduates Employed in the Field who are Employed by the Institution, an Employer Owned by the Institution, or an Employer who Shares Ownership with the Institution.	Total Graduates Employed in the Field
2020	*	*
2019	*	*

Student's Initials: _____ Date: _____ Initial only after you have had sufficient time to read and understand the information.

Published: December 1, 2021



<u>License Examination Passage Rates – Not Applicable</u> (*includes data for the two calendar years prior to reporting*)

It is not currently mandatory in state of California that graduates take any licensing or credentialing examination upon successful program completion.

Calendar Year	Number of Graduates in Calendar Year	Number of Graduates Taking Exam	Number Who Passed First Available Exam	Number Who Failed First Available Exam	Passage Rate
2020	*	*	*	*	*
2019	*	*	*	*	*

Student's Initials: _____ Date: _____

Initial only after you have had sufficient time to read and understand the information.

Salary and Wage Information

(includes data for the two calendar years prior to reporting)

Annual salary and wages reported for graduates employed in the field.

		-				
Calendar	Graduates	Graduates	\$15,001	\$20,001	\$25,001	\$30,001
	Available for	Employed	-	-	-	-
Year	Employment	in Field	\$20,000	\$25,000	\$30,000	\$35,000
2020	*	*	*	*	*	*
2019	*	*	*	*	*	*

Calendar	\$35,001	\$40,001	\$45,001	\$50,001	\$60,001	No Salary
Year	-	-	-	-	-	Information
Tear	\$40,000	\$45,000	\$50,000	\$55,000	\$65,000	Reported
2020	*	*	*	*	*	*
2019	*	*	*	*	*	*

A list of sources used to substantiate salary disclosures is available from the school. You can obtain this information from the Career Services Department.

Student's Initials: _____ Date: _____

Initial only after you have had sufficient time to read and understand the information.

Published: December 1, 2021

www.cbd.edu

Page 4 of 9



Cost of Educational Program

Total charges for the program for students completing on-time in 2020: *. Total charges may be higher for students that do not completed on-time.

Total charges for the program for students completing on-time in 2019: *. Total charges may be higher for students that do not completed on-time

> Student's Initials: _____ Date: _____ Initial only after you have had sufficient time to read and understand the information.

Federal Student Loan Debt

Calendar	Most recent	The percentage	The percentage	The average
Year	three year	of enrolled	of graduates in	amount of
	cohort default	students in	2019/20 who	federal student
	rate, as reported	2019/20	took out federal	loan debt of
	by the United	receiving	student loans to	2019/20
	State	federal student	pay for this	graduates who
	Department of	loans, in the	program.	took out federal
	Education. ¹	program.		student loans at
				this institution.
2020	4.5	*	*	*
2019	1.3	*	*	*

¹The percentage of students who defaulted on their federal student loans is called the Cohort Default Rate (CDR). It shows the percentage of this school's students who were more than 270 days (9 months) behind on their federal student loans within three years of when the first payment was due. This is the most recent CDR reported by the U.S. Department of Education.

Student's Initials: _____ Date: _____ Initial only after you have had sufficient time to read and understand the information.

Published: December 1, 2021



This fact sheet is filed with the Bureau for Private Postsecondary Education. Regardless of any information you may have relating to completion rates, placement rates, starting salaries, or license exam passage rates, this fact sheet contains the information as calculated pursuant to state law.

Any questions a student may have regarding this fact sheet that have not been satisfactorily answered by the institution may be directed to the Bureau for Private Postsecondary Education at 1747 N. Market Blvd., Suite 225, Sacramento, CA 95834, www.bppe.ca.gov, toll-free telephone number (888) 370-7589 or by fax (916) 263-1897.

Student Name - Print

Student Signature

School Official

Date

Date

Published: December 1, 2021

www.cbd.edu

Page 6 of 9



* = This program is new. Therefore, the number of students who graduate, the number of students who are placed, or the starting salary you can earn after finishing the educational program are unknown at this time. Information regarding general salary and placement statistics may be available from government sources or from the institution, but is not equivalent to actual performance data. This program began on 4/5/2021. As of 4/5/2024, two full years of data for this program will be available.

Definitions

- "Number of Students Who Began the Program" means the number of students who began a program who were scheduled to complete the program within 100% of the published program length within the reporting calendar year and excludes all students who cancelled during the cancellation period.
- "Students Available for Graduation" is the number of students who began the program minus the number of students who have died, been incarcerated, or been called to active military duty.
- "Number of On-time Graduates" is the number of students who completed the program within 100% of the published program length within the reporting calendar year.
- "On-time Completion Rate" is the number of on-time graduates divided by the number of students available for graduation.
- "150% Graduates" is the number of students who completed the program within 150% of the program length (includes on-time graduates).
- "150% Completion Rate" is the number of students who completed the program in the reported calendar year within 150% of the published program length, including on-time graduates, divided by the number of students available for graduation.
- "Graduates Available for Employment" means the number of graduates minus the number of graduates unavailable for employment.
- "Graduates Unavailable for Employment" means the graduates who, after graduation, die, become incarcerated, are called to active military duty, are international students that leave the United States or do not have a visa allowing employment in the United States, or are continuing their education in an accredited or bureau-approved postsecondary institution.
- "Graduates Employed in the Field" means graduates who beginning within six months after a student completes the applicable educational program are gainfully employed, whose employment has been reported, and for whom the institution has documented verification of employment. For occupations for which the state requires passing an examination, the six months period begins after the announcement of the examination results for the first examination available after a student completes an applicable educational program.

Published: December 1, 2021	www.cbd.edu		Page 7 of 9
Surgical Technology Phar Medical Assistant AAS in Physica	macy Technician AAS in Diagno		
· · · · · · · · · · · · · · · · · · ·	agnetic Resonance Imaging Ma	· · · ·	



- "Placement Rate Employed in the Field" is calculated by dividing the number of graduates gainfully employed in the field by the number of graduates available for employment.
- "Number of Graduates Taking Exam" is the number of graduates who took the first available exam in the reported calendar year.
- "First Available Exam Date" is the date for the first available exam after a student completed a program.
- "Passage Rate" is calculated by dividing the number of graduates who passed the exam by the number of graduates who took the reported licensing exam.
- "Number Who Passed First Available Exam" is the number of graduates who took and passed the first available licensing exam after completing the program.
- "Salary" is as reported by graduate or graduate's employer.
- "No Salary Information Reported" is the number of graduates for whom, after making reasonable attempts, the school was not able to obtain salary information.

CBDCollege

STUDENT'S RIGHT TO CANCEL

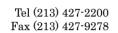
You have the right to cancel your program of instruction, without any penalty or obligations, through attendance at the first session or the seventh (7) calendar day after enrollment, whichever is later. After the end of the cancellation period, you also have the right to stop school at any time; and you have the right to receive a pro rata refund if you have completed 60 percent or less of the hours scheduled in the current payment period in your program through the last day of attendance.

Cancellation of this agreement can occur up to: ____

Date

- 1) Cancellation may occur when the student provides a written notice of cancellation at the following address: CBD College, 3699 Wilshire Blvd., Fourth Floor, Los Angeles, CA 90010. This can be done by mail or by hand delivery.
- 2) The written notice of cancellation, if sent by mail, is effective when deposited in the mail properly addressed with proper postage.
- 3) The written notice of cancellation need not take any particular form and, however expressed, it is effective if it shows that the student no longer wishes to be bound by the Enrollment Agreement.
- 4) If the Enrollment Agreement is cancelled the school will refund the student any money he/she paid, less a registration or administration fee not to exceed \$75.00, and less any deduction for equipment not returned in good condition, within 45 days after the notice of cancellation is received.
- 5) Cancellations due to denial of an applicant: If an applicant is denied enrollment by the institution, or if a prospective international student has his/her visa application denied, a full refund of all tuition and fees paid will be made to the applicant.
- 6) Cancellations due to program cancellation: If the institution cancels a program subsequent to a student's enrollment, the institution will refund all monies paid by the student.
- 7) Cancellation Prior to the Start of Class or No Show: If an applicant accepted by the institution cancels prior to the start of scheduled classes or never attends class (no-show), the institution will refund all monies paid, less a registration or administration fee not to exceed \$75.00.
- 8) Cancellation after the start of class: The policy for students who cancel after the start of the class are stated in the foregoing No. 1 of this section.

Published: December 1, 2021





SCHOOL PERFORMANCE FACT SHEET CALENDAR YEARS 2019 & 2020

B.S. in Health Science – 90 Quarter Credits, 77 weeks

<u>On-Time Completion Rates (Graduation Rates)</u> <u>Includes data for the two calendar years prior to reporting</u>

Calendar Year	Number of Students Who Began the Program	Students Available for Graduation	Number of On-Time Graduates	On-time Completion Rate
2020	*	*	*	*
2019	*	*	*	*

Student's Initials: _____ Date: _____

Initial only after you have had sufficient time to read and understand the information.

Students Completing Within 150% of the Published Program Length

Calendar Year	Number of Students Who Began the Program	Students Available for Graduation	150% Graduates	150% Completion Rate
2020	*	*	*	*
2019	*	*	*	*
2018	*	*	*	*
2017	*	*	*	*

Student's Initials: _____ Date: _____

Initial only after you have had sufficient time to read and understand the information.

Published: December 1, 2021	www.cbd.edu	Page 1 of 9
	7 Pharmacy Technician AAS in Diagnostic Medical Sono n Physical Therapist Assistant AAS in Occupational Ther	

Dental Assistant | AAS in Magnetic Resonance Imaging | AAS in Surgical Technology BS in Health Science | AS in Health Information Technology



Job Placement Rates

Includes data for the two calendar years prior to reporting

Calendar Year	Number of Students Who Began Program	Number of Graduates	Graduates Available for Employment	Graduates Employed in the Field	Placement Rate % Employed in the Field
2020	*	*	*	*	*
2019	*	*	*	*	*

You may obtain from the institution a list of the employment positions determined to be in the field for which a student received education and training. You can obtain this information from Career Services Department.

Gainfully Employed Categories

Includes data for the two calendar years prior to reporting

Calendar Year	Graduate Employed in the Field 20-29 Hours Per Week	Graduates Employed in the Field at Least 30 Hours Per Week	Total Graduates Employed in the Field
2020	*	*	*
2019	*	*	*

Part-Time vs. Full-Time Employment

Single Position vs. Concurrent Aggregated Position

Calendar Year		Graduates Employed in the Field in Concurrent Aggregated Positions	I otal (-radilates
2020	*	*	*
2019	*	*	*

Published: December 1, 2021

www.cbd.edu



Self-Employed / Freelance Positions

Calendar Year	Graduates Employed who are Self- Employed or Working Freelance	Total Graduates Employed in the Field
2020	*	*
2019	*	*

Institutional Employment

Calendar Year	Graduates Employed in the Field who are Employed by the Institution, an Employer Owned by the Institution, or an Employer who Shares Ownership with the Institution.	Total Graduates Employed in the Field
2020	*	*
2019	*	*

Student's Initials: _____ Date: _____ Initial only after you have had sufficient time to read and understand the information.

Published: December 1, 2021

www.cbd.edu



<u>License Examination Passage Rates – Not Applicable</u> (*includes data for the two calendar years prior to reporting*)

It is not currently mandatory in state of California that graduates take any licensing or credentialing examination upon successful program completion.

Calendar Year	Number of Graduates in Calendar Year	Number of Graduates Taking Exam	Number Who Passed First Available Exam	Number Who Failed First Available Exam	Passage Rate
	I Cui				
2020	*	*	*	*	*

Student's Initials: _____ Date: ____

Initial only after you have had sufficient time to read and understand the information.

Salary and Wage Information

(includes data for the two calendar years prior to reporting)

Annual salary and wages reported for graduates employed in the field.

Calendar	Graduates	Graduates	\$15,001	\$20,001	\$25,001	\$30,001	\$35,001	No Salary
	Available for	Employed	-	-	-	-	-	Information
Year	Employment	in Field	\$20,000	\$25,000	\$30,000	\$35,000	\$40,000	Reported
2020	*	*	*	*	*	*	*	*
2019	*	*	*	*	*	*	*	*

A list of sources used to substantiate salary disclosures is available from the school. You can obtain this information from the Career Services Department.

Student's Initials: _____ Date: _____ Initial only after you have had sufficient time to read and understand the information.

Published: December 1, 2021	www.cbd.edu	Page 4 of 9
Surgical Technology	y Pharmacy Technician AAS in Diagnostic Medical Sonogr	raphy
Medical Assistant AAS i	n Physical Therapist Assistant AAS in Occupational Therap	by Assistant

Dental Assistant | AAS in Magnetic Resonance Imaging | AAS in Surgical Technology BS in Health Science | AS in Health Information Technology CBDCollege

Tel (213) 427-2200 Fax (213) 427-9278

Cost of Educational Program

Total charges for the program for students completing on-time in 2020: *. Total charges may be higher for students that do not complete on-time.

Total charges for the program for students completing on-time in 2019: *. Total charges may be higher for students that do not complete on-time

> Student's Initials: _____ Date: _____ Initial only after you have had sufficient time to read and understand the information.

Federal Student Loan Debt

Calendar	Most recent	The percentage	The percentage	The average
Year	three year	of enrolled	of graduates in	amount of
	cohort default	students in	2019/20 who took	federal student
	rate, as reported	2019/20	out federal	loan debt of
	by the United	receiving	student loans to	2019/20
	State	federal student	pay for this	graduates who
	Department of	loans, in the	program.	took out federal
	Education. ¹	program.		student loans at
				this institution.
2020	4.5	*	*	*
2019	1.3	*	*	*

¹The percentage of students who defaulted on their federal student loans is called the Cohort Default Rate (CDR). It shows the percentage of this school's students who were more than 270 days (9 months) behind on their federal student loans within three years of when the first payment was due. This is the most recent CDR reported by the U.S. Department of Education.

Student's Initials: _____ Date: _____ Initial only after you have had sufficient time to read and understand the information.

Published: December 1, 2021	www.cbd.edu	Page 5 of 9
Surgical Technolog	y Pharmacy Technician AAS in Diagnostic Medica	l Sonography
Medical Assistant AAS in Physical Therapist Assistant AAS in Occupational Therapy Assistant		Therapy Assistant
Dental Assistant AAS in Magnetic Resonance Imaging AAS in Surgical Technology		

BS in Health Science | AS in Health Information Technology



This fact sheet is filed with the Bureau for Private Postsecondary Education. Regardless of any information you may have relating to completion rates, placement rates, starting salaries, or license exam passage rates, this fact sheet contains the information as calculated pursuant to state law.

Any questions a student may have regarding this fact sheet that have not been satisfactorily answered by the institution may be directed to the Bureau for Private Postsecondary Education at 1747 N. Market Blvd., Suite 225, Sacramento, CA 95834, <u>www.bppe.ca.gov</u>, toll-free telephone number (888) 370-7589 or by fax (916) 263-1897.

Student Name - Print

Student Signature

School Official

Date

Date

Published: December 1, 2021

www.cbd.edu



* = This program is new. Therefore, the number of students who graduate, the number of students who are placed, or the starting salary you can earn after finishing the educational program are unknown at this time. Information regarding general salary and placement statistics may be available from government sources or from the institution, but is not equivalent to actual performance data. This program began on 7/6/2020. As of 7/6/2023, two full years of data for this program will be available.

Definitions

- "Number of Students Who Began the Program" means the number of students who began a program who were scheduled to complete the program within 100% of the published program length within the reporting calendar year and excludes all students who cancelled during the cancellation period.
- "Students Available for Graduation" is the number of students who began the program minus the number of students who have died, been incarcerated, or been called to active military duty.
- "Number of On-time Graduates" is the number of students who completed the program within 100% of the published program length within the reporting calendar year.
- "On-time Completion Rate" is the number of on-time graduates divided by the number of students available for graduation.
- "150% Graduates" is the number of students who completed the program within 150% of the program length (includes on-time graduates).
- "150% Completion Rate" is the number of students who completed the program in the reported calendar year within 150% of the published program length, including on-time graduates, divided by the number of students available for graduation.
- "Graduates Available for Employment" means the number of graduates minus the number of graduates unavailable for employment.
- "Graduates Unavailable for Employment" means the graduates who, after graduation, die, become incarcerated, are called to active military duty, are international students that leave the United States or do not have a visa allowing employment in the United States, or are continuing their education in an accredited or bureau-approved postsecondary institution.
- "Graduates Employed in the Field" means graduates who beginning within six months after a student completes the applicable educational program are gainfully employed, whose employment has been reported, and for whom the institution has documented verification of employment. For occupations for which the state requires passing an examination, the six months period begins after

Page 7 of 9

Dental Assistant | AAS in Magnetic Resonance Imaging | AAS in Surgical Technology



the announcement of the examination results for the first examination available after a student completes an applicable educational program.

- "Placement Rate Employed in the Field" is calculated by dividing the number of graduates gainfully employed in the field by the number of graduates available for employment.
- "Number of Graduates Taking Exam" is the number of graduates who took the first available exam in the reported calendar year.
- "First Available Exam Date" is the date for the first available exam after a student completed a program.
- "Passage Rate" is calculated by dividing the number of graduates who passed the exam by the number of graduates who took the reported licensing exam.
- "Number Who Passed First Available Exam" is the number of graduates who took and passed the first available licensing exam after completing the program.
- "Salary" is as reported by graduate or graduate's employer.
- "No Salary Information Reported" is the number of graduates for whom, after making reasonable attempts, the school was not able to obtain salary information.

CBDCollege

STUDENT'S RIGHT TO CANCEL

You have the right to cancel your program of instruction, without any penalty or obligations, through attendance at the first session or the seventh (7) calendar day after enrollment, whichever is later. After the end of the cancellation period, you also have the right to stop school at any time; and you have the right to receive a pro rata refund if you have completed 60 percent or less of the hours scheduled in the current payment period in your program through the last day of attendance.

Cancellation of this agreement can occur up to: _

Date

- 1) Cancellation may occur when the student provides a written notice of cancellation at the following address: CBD College, 3699 Wilshire Blvd., Fourth Floor, Los Angeles, CA 90010. This can be done by mail or by hand delivery.
- 2) The written notice of cancellation, if sent by mail, is effective when deposited in the mail properly addressed with proper postage.
- 3) The written notice of cancellation need not take any particular form and, however expressed, it is effective if it shows that the student no longer wishes to be bound by the Enrollment Agreement.
- 4) If the Enrollment Agreement is cancelled the school will refund the student any money he/she paid, less a registration or administration fee not to exceed \$75.00, and less any deduction for equipment not returned in good condition, within 45 days after the notice of cancellation is received.
- 5) Cancellations due to denial of an applicant: If an applicant is denied enrollment by the institution, or if a prospective international student has his/her visa application denied, a full refund of all tuition and fees paid will be made to the applicant.
- 6) Cancellations due to program cancellation: If the institution cancels a program subsequent to a student's enrollment, the institution will refund all monies paid by the student.
- 7) Cancellation Prior to the Start of Class or No Show: If an applicant accepted by the institution cancels prior to the start of scheduled classes or never attends class (no-show), the institution will refund all monies paid, less a registration or administration fee not to exceed \$75.00.
- 8) Cancellation after the start of class: The policy for students who cancel after the start of the class are stated in the foregoing No. 1 of this section.

Published: December 1, 2021

www.cbd.edu

Page 9 of 9